# MAZDA2

MAZDA 2

a share









# MAZDA2 G15 PURE - HATCH & SEDAN

- 15-inch alloy wheels **>>**
- Headlamps (LED) >>>
- Power mirrors (body coloured, >>> electric folding)
- Seat trim: Brown / black cloth >>>
- Front seats with: height adjustment **>>** (driver) and seat back pocket (passenger)
- Rear seats with: 60/40 split fold >>> backrest
- Air-conditioning >>>
- Cruise control
- Leather-wrapped: gear shift knob, >>> handbrake handle and steering wheel

- Power windows
- Tilt and telescopic adjustable >>> steering wheel
- Trip computer >>>
- Vanity mirrors (front) >>
- Wipers (front) 2-speed with >>> variable intermittent function
- 7-inch full colour touch screen display (MZD Connect)
- Apple Carplay<sup>®</sup> and Android<sup>®</sup> >> Auto§
- Audio system with: AM/FM tuner, DAB+ digital radio and 6 speakers
- Bluetooth<sup>®</sup> hands-free phone and audio capability§

- Multi-function commander control >>> Steering wheel-mounted audio >>>
- controls
- USB-audio input port (iPod compatible)§
- Advanced keyless push-button engine start
- Airbags SRS: front (driver and passenger), side (front) and curtain (front and rear)
- Anti-lock Braking System (ABS)<sup>†</sup> >>>
- Blind Spot Monitoring (BSM)<sup>+</sup>
- Dynamic Stability Control (DSC)<sup>+</sup> >>
- **Emergency Stop Signal (ESS)**


§ Please check the compatibility of your Bluetooth® device (particularly your mobile phone) with the specific Mazda vehicle you intend to purchase as not all devices operate correctly. Visit www.mazda.com.au/Bluetooth or consult your Mazda Dealer for further information. † i-Activsense, other safety technologies and driver-assistance features do not replace the driver's judgement, and should not be used in place of skilled and safe driving practices. It is the driver's sole responsibility to monitor vehicle surroundings and conditions and comply with all applicable laws at all times. \*Combined fuel consumption figures are based on ADR 81/02 test results. They are useful in comparing the fuel consumption of different vehicles. They may not be the fuel consumption achieved in practice. This will depend on traffic, road conditions and how the vehicle is driven.

- G-Vectoring Control Plus >>> (GVC-Plus)
- Hill Launch Assist (HLA) >>
- Lane Departure Warning (LDW)<sup>†</sup> >>>
- Lane keep Assist System (LAS)<sup>†</sup>
- Parking sensors (rear)<sup>+</sup> >>>
- Rear Cross Traffic Alert (RCTA)<sup>+</sup>
- Reverse camera<sup>†</sup> >>>
- Smart City Brake Support-Forward (SCBS-F) with pedestrian detection<sup>†</sup>
- Smart City Brake Support-Reverse (SCBS-R)<sup>+</sup>

# POWERTRAIN

- 1.5 litre in-line 4 cylinder 16 valve DOHC S-VT petrol (Skyactiv-G) with i-stop
- Compression ratio: 13.0:1
- Drivetrain: FWD >>
- Maximum power: **>>** 82kW @ 6,000rpm
- Maximum torque: 144Nm @ 4,000rpm
- Fuel consumption (combined): 5.4 l/100km\* (man) or 5.3 l/100km\* (auto)
- Transmission: 6-speed manual (Skyactiv-MT, hatch only) or 6-speed auto (Skyactiv-Drive)









# MAZDA2 G15 PURE SP HATCH – FEATURES ADDITIONAL TO G15 PURE: POWERTRAIN

- Black 16-inch alloy wheels **》**
- Gloss black exterior mirrors **>>**
- » Gloss black grille
- >> Seat trim: Black cloth with red trim

\*Combined fuel consumption figures are based on ADR 81/02 test results. They are useful in comparing the fuel consumption of different vehicles. They may not be the fuel consumption achieved in practice. This will depend on traffic, road conditions and how the vehicle is driven.

- >> 1.5 litre in-line 4 cylinder 16 valve DOHC S-VT petrol (Skyactiv-G) with i-stop
- Compression ratio: 13.0:1 **》**
- Drivetrain: FWD **>>**
- Maximum power: **》** 82kW @ 6,000rpm

- Maximum torque: **>>** 144Nm @ 4,000rpm
- Fuel consumption (combined): **>>** 5.3 l/100km\* (auto)
- Transmission: 6-speed auto **>>** (Skyactiv-Drive)



### MAZDA2 G15 EVOLVE HATCH – FEATURES ADDITIONAL TO G15 PURE: POWERTRAIN

- 16-inch alloy wheels **>>**
- Daytime running lamps (LED) **>>**
- Headlamps auto on/off function **>>**
- Power mirrors (body coloured, >>> auto folding)
- Shark fin antenna **》**
- Exhaust extension (chrome) >>>

- Seat trim: Navy blue/black cloth **》**
- Active Driving Display **>>**
- Air-conditioning (climate control) **>>**
- Satellite navigation **>>**
- Traffic Sign Recognition (TSR)<sup>+</sup> >>>
- Wipers (front) 2-speed with **>>** rain-sensing function

+ i-Activsense, other safety technologies and driver-assistance features do not replace the driver's judgement, and should not be used in place of skilled and safe driving practices. It is the driver's sole responsibility to monitor vehicle surroundings and conditions and comply with all applicable laws at all times. \*Combined fuel consumption figures are based on ADR 81/02 test results. They are useful in comparing the fuel consumption of different vehicles. They may not be the fuel consumption achieved in practice. This will depend on traffic, road conditions and how the vehicle is driven.



- 1.5 litre in-line 4 cylinder **》** 16 valve DOHC S-VT petrol (Skyactiv-G) with i-stop
- Compression ratio: 13.0:1 >>
- Drivetrain: FWD >>>
- Maximum power: **》** 82kW @ 6,000rpm

- Maximum torque: **>>** 144Nm @ 4,000rpm
- Fuel consumption (combined): >> 5.3 l/100km\* (auto)
- Transmission: 6-speed auto **>>** (Skyactiv-Drive)



# MAZDA2 G15 GT - HATCH AND SEDAN

### HATCH – ADDITIONAL TO G15 EVOLVE

- Blue grey leather<sup>#</sup> with grey Grand **>>** Luxe<sup>®^</sup> synthetic suede
- 360° View Monitor<sup>†</sup> >>>
- Advanced keyless entry **>>**
- Mazda Radar Cruise Control >>> (MRCC)<sup>†</sup>
- Parking sensors (front) **》**

### SEDAN – ADDITIONAL TO G15 PURE

- 16-inch alloy wheels **>>**
- Daytime running lamps (LED) **>>**
- Headlamps auto on/off function  $\gg$
- Power mirrors (body coloured, >>> auto folding)
- Exhaust extension (chrome) >>
- Blue grey leather<sup>#</sup> with grey Grand >> Luxe<sup>®^</sup> synthetic suede

- Active Driving Display<sup>†</sup> **>>**
- Air-conditioning (climate control) **>>**
- Satellite navigation >>>
- Wipers (front) 2-speed with >>> rain-sensing function
- 360° View Monitor<sup>†</sup> >>
- Parking sensors (front)<sup>+</sup> >>>
- Advanced keyless entry **>>**
- Mazda Radar Cruise Control >>
- (MRCC)<sup>†</sup>


# Leather interior includes some Maztex material on selected high-impact surfaces. ^ Grand Luxe<sup>®</sup> is a registered trademark of Seiren Co., Ltd. + i-Activsense, other safety technologies and driver-assistance features do not replace the driver's judgement, and should not be used in place of skilled and safe driving practices. It is the driver's sole responsibility to monitor vehicle surroundings and conditions and comply with all applicable laws at all times. \*Combined fuel consumption figures are based on ADR 81/02 test results. They are useful in comparing the fuel consumption of different vehicles. They may not be the fuel consumption achieved in practice. This will depend on traffic, road conditions and how the vehicle is driven.


# POWERTRAIN

- 1.5 litre in-line 4 cylinder **》** 16 valve DOHC S-VT petrol (Skyactiv-G) with i-stop
- Compression ratio: 13.0:1 >>>
- Drivetrain: FWD >>>
- Maximum power: **>>** 82kW @ 6,000rpm

- Maximum torque: **>>** 144Nm @ 4,000rpm
- Fuel consumption (combined): **》** 5.3 l/100km\* (auto)
- Transmission: 6-speed auto **>>** (Skyactiv-Drive)

# CHOOSE YOUR COLOUR AND INTERIOR TRIMS





Brown/black cloth (G15 Pure)

Black cloth with red trim (G15 Pure SP)

# Leather interior includes some Maztex material on selected high-impact surfaces.

\* Grand Luxe<sup>®</sup> is a registered trademark of Seiren Co., Ltd.

^ At extra cost. † Hatch model only.

Navy blue/black cloth (G15 Evolve)

Blue grey leather<sup>#</sup> with grey Grand Luxe<sup>®\*</sup> synthetic suede (G15 GT)





Powertrain		1.5L I4 Petrol
Bore and stroke (mm)		74.5 x 85.8
Compression ratio		13.0:1
Drivetrain		FWD
Emissions standard		Euro stage V
Engine capacity (cc)		1,496
Engine type		1.5 litre in-line 4 cylinder 16 valve DOHC S-VT petrol (Skyactiv-G) with i-stop
Fuel consumption (I/100km)*:	Combined (manual / auto)	5.4 / 5.3
	Extra urban (manual / auto)	4.7 / 4.6
	Urban (manual / auto)	6.7 / 6.5
$CO_2$ emissions $(g/km)^*$ :	Combined (manual / auto)	125 / 123
Fuel system		Electronic direct injection
Fuel tank capacity (litres)		44
Gear ratio - Manual/Auto:	1st	3.583 / 3.529
	2nd	1.904 / 2.025
	3rd	1.290 / 1.348
	4th	1.028 / 1.000
	5th	0.837 / 0.742
	6th	0.680 / 0.594
	Reverse	3.416 / 2.994
	Final drive	4.105 / 4.319
Maximum power (kW @ rpm)		82 @ 6,000
Maximum torque (Nm @ rpm)		144 @ 4,000
Recommended fuel		Unleaded (91RON or higher) or E10
Throttle control		Electronic (drive-by-wire)
Transmission:	Manual	6-speed Skyactiv-MT
	Auto	6-speed Skyactiv-Drive

\* Combined fuel consumption figures are based on ADR 81/02 test results. They are useful in comparing the fuel consumption of different vehicles. They may not be the fuel consumption achieved in practice. This will depend on traffic, road conditions and how the vehicle is driven.



	G15 Pure
1.5L I4 Petrol / 6-speed Manual	•
1.5L I4 Petrol / 6-speed Auto	•
1.5L I4 Petrol / 6-speed Auto	•
	1.5L I4 Petrol / 6-speed Auto

### Weights and Capacities

Hatch		G15 Pure
Cargo room volume VDA (litres)		
Kerb weight (kg):	Manual	1,046
	Auto	
Towing capacity <sup>¶</sup> (kg):	Braked	
	Unbraked	
Tow-ball download maximum (kg)		

### Sedan

Cargo room volume VDA (litres)		
Kerb weight (kg):	Auto	
Towing capacity (kg):	Braked	
	Unbraked	
Tow-ball download maximum (l	<g)< td=""><td></td></g)<>	

• = Standard, - = Not available.

<sup>1</sup> When fitted with a Mazda Genuine Towing kit. Subject to State and Territory regulations.

G15 Pure

G15 Pure SP	G15 Evolve	G15 GT
—	—	—
_	_	

G15 Pure SP	G15 Evolve	G15 GT
 2	50	
—		_
 1,0	)70	
 90	00	
 50	00	
 5	60	

### G15 GT

 - 440
1,090
 N/A
N/A
 N/A



Dimensions					
Hatch		G15 Pure	G15 Pure SP	G15 Evolve	G15 GT
Ground clearance laden (mm)				143	
Ground clearance unladen (mm)				152	
Overall length (mm)	Excluding mirrors			- 4,065	
	Mirrors folded			- 1,695	
	Mirrors open			- 1,772	
Overall width (mm)				- 1,983	
Overall height (excluding antenna) (mm)				- 1,495	
Track (mm):	Front			- 1,495	
	Rear			- 1,485	
Wheelbase (mm)				- 2,570	


G15 Pure

Sedan
-------

	Ground clearance laden (mm)		
	Ground clearance unladen (mm)		
	Overall length (mm)		
	Overall width (mm)	Excluding mirrors	
		Mirrors folded	
		Mirrors open	
	Overall height (mm)		
Tr	Track (mm):	Front	
		Rear	
	Wheelbase (mm)		

### G15 GT

 140
 150
 - 4,340
 - 1,695
 - 1,772
 - 1,983
 - 1,470
 - 1,495
 - 1,485
 - 2,570





Chassis and Powertrain Technologies	G15 Pure
Automatic transmission drive selection	•
Automatic transmission kickdown switch	•
Electric power assist steering	•
Hill Launch Assist (HLA)	•
i-stop	•
Skyactiv-Body	•
Skyactiv-Chassis	
Skyactiv-Vehicle Dynamics-G-Vectoring Control Plus (GVC-Plus)	•

Chassis		G15 Pure	G15 Pure SP	G15 Evolve	G15 GT
Brake diameter (mm):	Front	258			
	Rear	200			
Brake type:	Front	Ventilated disc			
	Rear	Drum			
Steering type		Electric power assist steering			
Suspension:	Front	MacPherson strut			
	Rear	Torsion beam			
Turning circle kerb to kerb (m)		9.4	9.8	9.8	9.8
Tyre size		185/65 R15	185/60 R16	185/60 R16	185/60 R16
Tyre index		88T	86H	86H	86H
Wheel size		15 x 5.5 J	16 x 5.5 J	16 x 5.5 J	16 x 5.5 J
Wheel type		Alloy			
Tyre size (spare)		T125/70 D15			
Wheel size (spare)		15 x 4.0T			
Wheel type (spare)		Temporary (steel)			

 $\bullet$  = Standard.








### Exterior

G15 Pure

Daytime running lamps	LED	—
Door handles	Body coloured	•
Exhaust extension	Chrome	—
Green-tinted windscreen, side and rear windows		•
Headlamps	LED	
	With auto on/off function	—
Exterior mirrors	Body coloured	
	Gloss black	—
	With power adjustment	
	With power folding function	
	With auto folding function	—
Power windows		
Shark fin antenna		—
Window demister (rear)		
Wipers (front) 2-speed with rain-sensing function		—
Wipers (front) 2-speed with variable intermittent function		•
Wiper (rear) with intermittent function		

• = Standard, • \* = Standard (Hatch only), - = Not available.

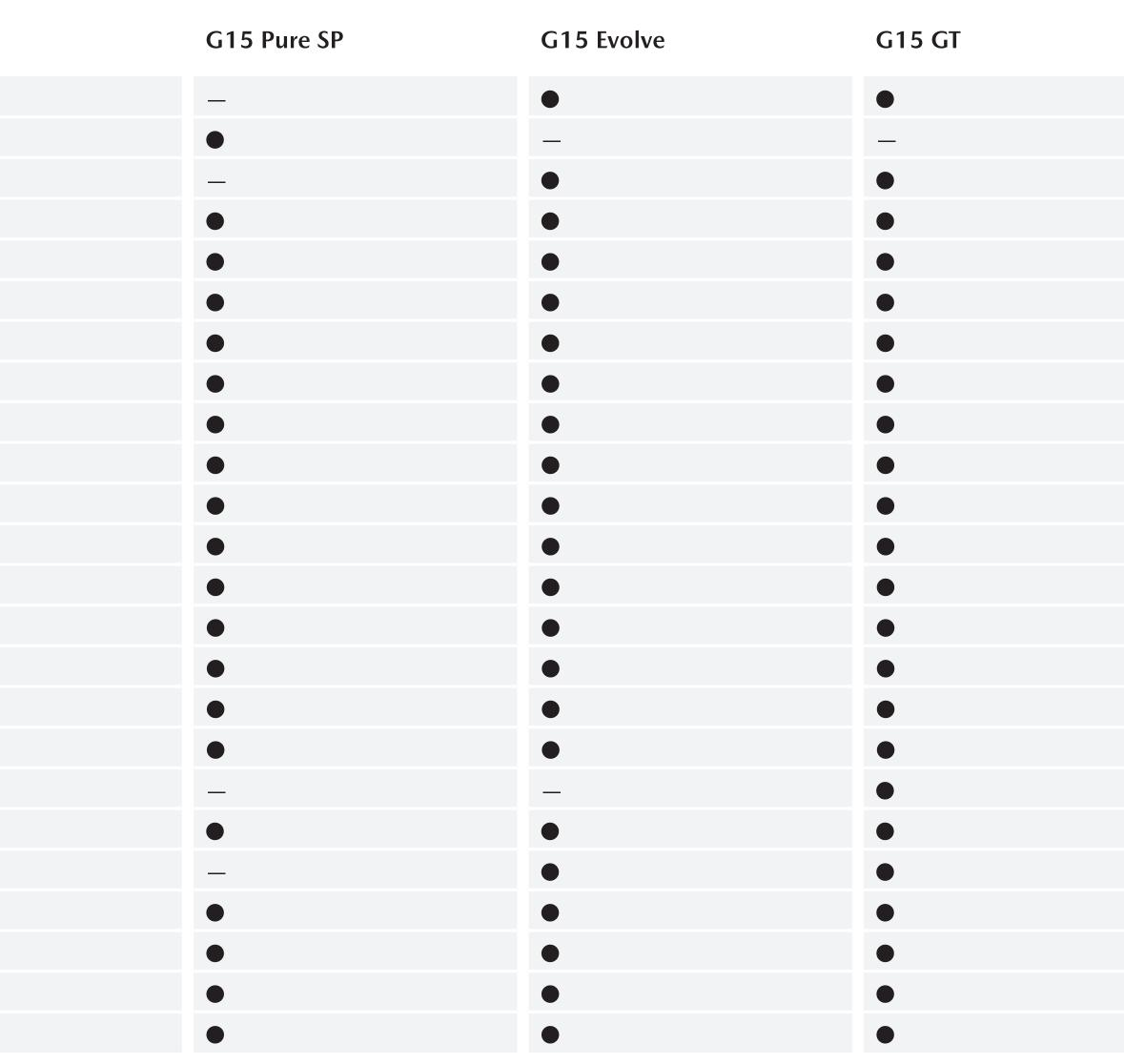





### G15 Pure Interior Active Driving Display — Air-conditioning Manual Single zone climate control \_\_\_\_ Ambient temperature display Critical function warning lights/chimes Cruise control Cupholders Door bottle holders (front) Glove box Instrument panel light dimmer Cargo room lamp Interior illumination: Entry system with delayed fade Map reading spot lamps Interior release for fuel filler door Gear shift knob Leather-wrapped: Handbrake handle Steering wheel Mazda Radar Cruise Control (MRCC)<sup>+</sup> One touch (up and down) power window Driver Rear view mirror with auto dimming function Tachometer and electronic odometer/ tripmeter Tilt and telescopic adjustable steering wheel Trip computer Driver and front passenger Vanity mirrors

• = Standard, - = Not available.

+ i-Activsense, other safety technologies and driver-assistance features do not replace the driver's judgement, and should not be used in place of skilled and safe driving practices. It is the driver's sole responsibility to monitor vehicle surroundings and conditions and comply with all applicable laws at all times.





Infotainment	G15 Pure
7-inch full colour touch screen display (MZD Connect)	•
AM/FM tuner	•
Apple Carplay <sup>®</sup> and Android <sup>®</sup> Auto <sup>§</sup>	•
Bluetooth <sup>®</sup> hands-free phone and audio capability <sup>§</sup>	•
DAB+ digital radio	•
Multi-function commander control	•
Radio Data System (RDS) program information	•
Satellite navigation	—
Speakers (6)	•
Steering wheel-mounted audio controls	•
USB-audio input port (iPod compatible)	•

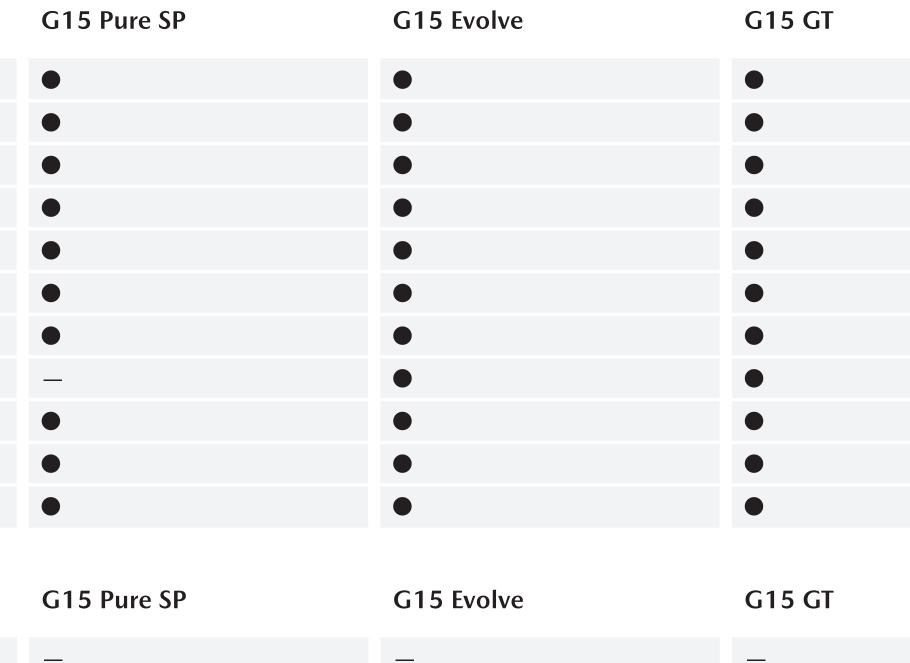
### Seats

### G15 Pure

Brown / black cloth	•
Black cloth with red trim	—
Navy blue / black cloth	_
Blue grey leather <sup>#</sup> with grey Grand Luxe <sup>®^</sup> synthetic suede	—
Adjustable head restraints	•
Height adjustment (driver)	•
Rake and slide adjustment	•
Seat back pocket (passenger)	•
60/40 split fold backrest	•
Adjustable head restraints	•
	Black cloth with red trimNavy blue / black clothBlue grey leather# with grey Grand Luxe®^synthetic suedeAdjustable head restraintsHeight adjustment (driver)Rake and slide adjustmentSeat back pocket (passenger)60/40 split fold backrest

• = Standard, - = Not available.

§ Please check to correctly. Visit # Leather interior ^Grand Luxe<sup>®</sup> is






§ Please check the compatibility of your device (particularly your mobile phone) with the specific Mazda vehicle you intend to purchase as not all devices operate correctly. Visit www. mazda.com.au/Bluetooth or consult your Mazda Dealer for further information.

#Leather interior includes some Maztex material on selected high-impact surfaces.

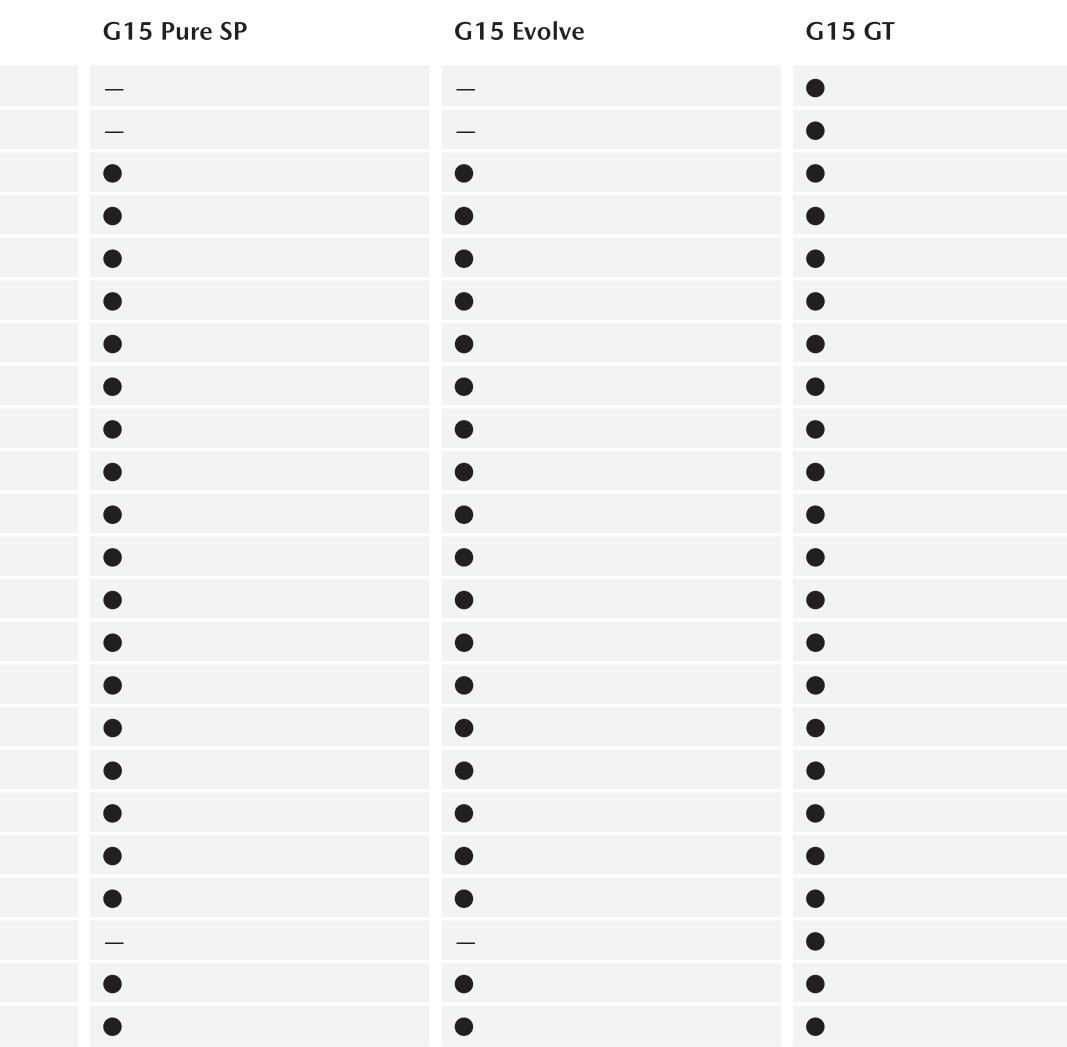
<sup>^</sup>Grand Luxe<sup>®</sup> is a registered trademark of Seiren Co., Ltd.




Safety and Security		G15 Pure
360° View Monitor		_
Advanced keyless entry		_
Advanced keyless push-button eng	gine start	•
Airbags SRS:	Front (driver and passenger)	•
	Side (front)	•
	Curtain (front and rear)	•
Anti-lock Braking System (ABS)		•
Blind Spot Monitoring (BSM) <sup>†</sup>		•
Childproof rear door locks		•
Dynamic Stability Control (DSC)		•
Electronic Brake-force Distribution	(EBD)	•
Emergency Brake Assist (EBA)		•
Emergency Stop Signal (ESS)		•
Engine immobiliser		•
High mount stop lamp		•
Hill Launch Assist (HLA)		•
ISOFIX child restraint anchor point	s and top tethers	•
Lane Departure Warning (LDW) <sup>†</sup>		•
Lane keep Assist System (LAS) <sup>†</sup>		•
Left-hand-side convex (wide angle	) exterior mirror	•
Parking sensors <sup>†</sup>	Front	_
	Rear	•
Rear Cross Traffic Alert (RCTA) <sup>†</sup>		•
Standard Natavailable		

• = Standard, - = Not available.

+ i-Activsense, other safety technologies and driver-assistance features do not replace the driver's judgement, and should not be used in place of skilled and safe driving practices. It is the driver's sole responsibility to monitor vehicle surroundings and conditions and comply with all applicable laws at all times.





Safety and Security	G15 Pure
Remote central locking (2 transmitters)	•
Reverse camera <sup>†</sup>	•
Seat-belt warning (front and rear)	•
Seat-belts 3-point lap-sash (all seats)	•
Seat-belts (front) with pretensioners, load-limiters and height adjustable shoulder anchorages	•
Side impact door beams	•
Smart City Brake Support-Forward (SCBS-F) with pedestrian detection <sup>+</sup>	•
Smart City Brake Support-Reverse (SCBS-R) <sup>+</sup>	•
Traction Control System (TCS)	•
Traffic Sign Recognition (TSR) <sup>+</sup>	-
Triple H safety construction with front and rear crumple zones	•
Whiplash-minimising front seats	•
• = Standard, $- =$ Not available.	† i-Activsense, of safe driving pra



, other safety technologies and driver-assistance features do not replace the driver's judgement, and should not be used in place of skilled and safe driving practices. It is the driver's sole responsibility to monitor vehicle surroundings and conditions and comply with all applicable laws at all times.





## For further information, visit mazda.com.au or Freecall 1800 034 411

All care is taken to ensure the accuracy of this brochure and availability of vehicles and features at the time of publication, however, to the extent permitted by law, Mazda Australia Pty Ltd will not be liable for any loss suffered or incurred by a purchaser or prospective purchaser if the content is inaccurate or not up to date, or if it withdraws any vehicles or features referred to in the brochure from the market. Specifications, features and model availability may vary from state to state and may change without notice. Please refer to mazda.com.au or consult your Mazda Dealer prior to placing an order to ascertain current information on model availability, specifications, options, features and prices. Mazda Australia Pty Ltd ABN 78 004 690 804. 211A Wellington Road, Mulgrave, Victoria 3170. iPod is a trademark of Apple Inc., registered in the US and other countries. Published December 2022. MAZ15149

