

COMMERCIAL VEHICLES



MEET THE TRANSIT COMMERCIAL FLEET Welcome to the award-winning Ford Transit Commercial Range. Renowned for capability, dependability, safety, efficiency and car-like drive and comfort, the comprehensive Transit line-up is built to get the job done.



Transit Custom Sport 320S SWB shown in Blue Metallic









ADVANCED SAFETY

Adaptive Cruise Control 13.

Adjusts to the flow of traffic, slowing down when it senses a vehicle in front and returning to your pre-set speed once it clears.

Autonomous Emergency Braking (AEB) with Pedestrian

Detects if the car in front stops unexpectedly, or a pedestrian steps out onto the road, and can automatically apply the brakes if you don't.

Lane Keeping Aid with Lane Departure Warning¹³.

Monitors road markings to detect if you unintentionally move out of your lane, and vibrates your steering wheel to warn you.

Auto Wipers / Headlights (inc. High Beam)13.

Automatically turns high beams on and off depending on light levels and surrounding vehicles. Auto Wipers automatically turn on and adjust speed, depending on how heavy the rain is.

Reverse Camera & Rear Cross Traffic Alert 13,16.

Park with confidence. When reversing, Rear Cross Traffic Alert

Blind Spot Information System (BLIS)13.

If another vehicle enters your blind spot, the system activates a warning indicator light in the side mirror.

Tyre Pressure Monitoring System (TPMS)17.

Available on Transit Custom Sport models, it will notify you if one of your tyres is significantly under-inflated.

Additional Transit Custom

Program restricted driving mode settings (like top speeds) into your

PEACE OF MIND INSIDE AND OUT

Five stars for safety

Drive with extra confidence knowing Transit Custom has the top ANCAP safety

Six Airbags Standard

Every Transit has airbags positioned at the front, on both sides and at the head to protect the driver and front passengers.

Room for the Whole Crew

With up to 6 seats available on the 340L Custom Double Cab and 7 seats on the Double Cab Chassis, Transit is the perfect solution for moving crew and cargo.

WELCOME TO THE WORLD OF FORD CONNECTIVITY

Every vehicle in the 2020.5MY Transit Commercial Range will arrive fitted with an embedded modem known as FordPass Connect. Using the FordPass App on your smartphone²³, you can locate your vehicle, lock and unlock the doors, and even start the engine remotely to heat or cool the cabin to the last known setting.24.



Colour Range

Entire Transit Range





Moondust Silver*

Additional Transit Custom colours





Agate Black*

can detect approaching vehicles, or other hazards, and warn you.

keys, encouraging responsible driving for those who may use the van.



Additional Transit Bus colour

Agate Black

100+ Special Vehicle Option (SVO) Paint options



Notes

^{*} Prestige Paint is an option that incurs an additional charge. SVO Paint not available on Transit Custom Sport models.





SYNC® 3 with Apple CarPlayTM Android Auto^{TM 1. 2.}

Our fully integrated Sync®3 system seamlessly connects compatible smartphones so you never miss a beat. Get to your next worksite with the optional Satellite Navigation system³, make hands free calls and listen to text messages.

Transit Custom Sport

Delivering an upgraded 136kW/405Nm of torque, Transit Sport comes with 17" machine alloy wheels, sports body kit and unique stripes. Driver comfort is enhanced with partial leather seat trims, 8" touch screen & standard satellite navigation.

Advanced EcoBlue Diesel Engine with optional Auto Transmissions^{4.}

The high performance EcoBlue diesel engine is now available with 6-speed auto across the range and 10-speed auto for Van, Bus and Cab Chassis models. Plus, save time and money with the 30,000km/12mth interval between services.



Flexible Cargo Space and Load Area Protection^{5.}

Transit maximises space and practicality, with up to 3.4m load length^{6.} in Transit Custom and up to 4.2m^{7.} in Transit Van. Protect cargo with a fixed steel bulkhead, sealed load floor, full height hardboard lining and multiple tie-down hooks.



High Roof

Sometimes you just need some extra height. With an optional high roof available for Transit Custom and Transit Van, expand your max cargo volume up to 8.3m^{8.} and up to 13.0m^{8.} respectively^{8.} so you'll never need to compromise.



Rear Liftgate Door and Dual Side Load Doors^{9.}

All Transit vans come standard with barn doors, with the option of a rear liftgate door to let you load and unload even in the rain.

And cargo is easily accessed from both sides with versatile dual side load doors.¹⁰



Impressive Towing Ability

With up to 2,800kg¹¹. maximum towing capacity on Transit Custom and up to 3,500kg¹². on Transit Van and Cab Chassis models, every model includes impressive safety features like Trailer Sway Control, Side Wind Stabilisation and Load Adaptive Control.¹³.



Integrated Roof Racks 14.

The Transit Custom's Integrated Roof Racks fold flat to give you increased vehicle height clearance, and reduce wind noise and fuel consumption when not in use. Lightweight and aerodynamic, the sturdy roof base allows you to carry a range of loads easily.



Transit Bus^{15.}

The 410L Transit Bus comes with 12-seats, a versatile 10-speed automatic transmission and a power-operated left-hand side loading door. The optional high roof comes with overhead storage and LED reading lamps for your passengers.

2020.5MY Transit Specifications. Visit ford.com.au for full specification details and available accessories.

 $Transit\ Bus,\ Transit\ 430E\ Jumbo\ RWD\ Van\ and\ Transit\ 430E\ Single\ Cab\ Chassis\ arriving\ November\ 2020.$

	Transit Custom	Transit Custom Sport	Transit Van RWD/FWD	Transit Cab Chassis RWD	Transit Bus RWD		Transit Custon	Transit Custom Sport	Transit Van RWD/FWD	Transit Cab Chassis RWD	Transit Bus RWD
Model	340S, 340L, 340L DCiV	320S, 320L DCiV	350L, 350E Jumbo, 470E Jumbo, 430E Jumbo	470E Single C/C 430E Single C/C 470E Double C/C	410L	Storage & Carrying Dual Side Load Doors					
Transmission	6-Sp Manual, 6-Sp Auto ⁴	6-Sp Auto	6-Sp Manual, 6-Sp Auto 4(350L),	6-Sp Manual (470E), 10-Sp Auto (430E)	10-Sp Auto	2nd Row Flip-Open Side *denotes windows on LHS/RHS	S - DCiV*	S - DCiV*			
Engine			Diesel EcoBlue Er			Full Width Steel Bulkhead	S - Van	S - Van			
Power - Maximum (DIN)	125kW @ 3,500rpm	136kW @ 3,500rpm	125kW @ 3,500rpm	125kW @ 3,500rpm	125kW @ 3,500rpm	with Load Through Hatch and Window	N/A - DCiV	N/A - DCiV			
Torque - Maximum (DIN), Valves	390Nm@ 1,500-2,000rpm, 16	405Nm@ 1,500 - 2,000rpm, 16	390Nm @ , 1,600-2,300rpm, 16	390Nm @ 1,600-2,300rpm, 16	390Nm @ 1,600-2,300rpm, 16	DCiV Moulded Bulkhead	N/A - Van S - DCiV	N/A - Van S - DCiV			
Auto Stop/Start ^{18.}						Integrated Roof Racks (Low Roof Only)					
Fuel Tank/AdBlue ® Tank Capacity (Litres)	72/21	72/21	95/21 - RWD 72/21 - FWD	95/21	95/21	Kerbside Sliding Load Door	S - Van N/A - DCiV	S - Van N/A - DCiV			S - Power Operated
Battery	Single	Single	Twin	Twin	Twin	Load Area Protection Kit					
Wheels/Tyres		17II Dinak/	6.5 x 16" Steel			(includes Sealed Load Floor and Full Height	S - Van N/A - DCiV	S - Van N/A - DCiV			
Wheel Size/Type	6.5x16" Steel	17" Black/ Machine Alloy	(350L, 350E) 6 x 16" Steel (470E)	6x16" Steel	6x16" Steel	Hardboard Lining) ^{5.} Load Area Tie Downs	8 - Van	8 - Van			
Turning Circle - Kerb to Kerb (m)	11.6 - 340S 12.8 - 340L, DCiV	11.8 - 320S 13 - DCiV	13.3	13.3	13.3	Locking Glove Box	6 - DCiV S	6 - DCiV S	S	S	S
Full Size Steel Spare Wheel	S	S S				Rear Twin Barn Door with Window (Degrees	S - 180º	S S - 180º	 S-270º		S - 180º
Rear Wheel Configuration	Single	Single	Single - 350L/350E Dual - 470E/430E	Dual	Single	Opening)		3-160=	3-2/0=		3-100=
Safety Features ^{13.}						Audio Communications & FordPass Connect -					
Adaptive Cruise Control	S	S	S	S	S	Embedded Modem					
Airbags x 6 - Front and Side (Driver & Passenger)						Sync® 3 with Applink¹.	S	S	S	S	S
Auto Head Lamps/Wipers	S	S	S	S	S	2 x USB Ports 8.0" Multi-functional					
Auto High Beam BLIS with Rear Cross	S		S			Touchscreen Display					
Traffic Alert						Apple Carplay™ & Android Auto™ Integration ^{2.}					
Dynamic Stability Control (DSC) incorporating ABS						DAB+/AM/FM Radio	S	S	S	S	S
Electronic Brakeforce Distribution (EBD) with						Steering Wheel Mounted Audio Controls					
Emergency Brake Light Emergency Assistance ^{13.}	S	S	S	S		Comfort & Convenience					
Front & Rear Parking						3 x 12V Sockets	S	S	S	S	S
Sensors ^{16.}						230V (400W) Inverter Air Conditioning - Manual	 S		S 	S S	
Heated Windshield Hill Launch Assist	S S	S S	S S	S S	S 	Leather Wrapped Steering					
Lane Keeping Aid with Lane Departure Warning	s	s	s	s	S	Wheel - Telescopic and Tilt Adjustment					
Load Adaptive Control	S	S	S	S	S	Trip Computer with Digital Speed					
MyKey™						Lights / Visibility					
Perimeter Alarm/ Immobiliser Autonomous Emergency						Bi-Xenon HID Headlamps with Static Bending &					
Braking (AEB) with Pedestrian Detection						LED DTRL Daytime Running Lamps					
Rear Window Defroster	S	S	S		S	(Halogen)					
Reverse Camera with Trailer Hitch Assist ^{16.}						'Follow-Me-Home' Headlight Function					
Roll Over Mitigation Side Wind Stabilisation	S S	S S	S S	S 	S	Front Fog Lamps (Halogen		S	S	S	S
Traction Control	S	S	S	S	S	Front Variable Intermitten Wipers	t s				
Traffic Sign Recognition with Intelligent Speed	S	S	S	S	S	Headlights (Halogen)	S		S	S	S
Assist						High Mounted Stop Light	S S	S S	S S	 S	S S
Trailer Sway Control Seating	S	S	S	S	S	Manual Headlight Levelling Power and Heated	3				
Driver 10-Way Manual Seat (Fore/Aft, Recline,						Exterior Mirrors (with Side Indicators)	S	S	S	S	S
Up/Down, Cushion Tilt, Lumbar Adjust)						Regular Production Option					
10-Way Power Driver's Seat						Dual Side Load Doors (No Windows)	O - Van N/A - DCiV	O - Van N/A - DCiV	O - 350L		
Driver Arm Rest	S	S	S	S	S	Dual Side Load Doors	O - Van	O - Van			
Dual Front Passenger Fixed Seats with 2-way manual adjustment		S - Van N/A - DCiV				(Windows) - Low Roof Only	y S-DCiV O-Van	S - DCiV	S - 350E, 430E,		
Front Row seating capacity						High Roof	N/A - DCiV		470E O - 350L		
Rear seating capacity	3 - DCiV	3 - DCiV		4 - Double Cab Chassis		High Roof with Overhead Stowage Shelves & LED Reading Lamps					0
Under Seat Stowage Compartment						Prestige Paint	0	0	0	0	0
(Passenger side) Heated Driver & Front						Rear Liftgate Style Door (Low Roof Only)	0	0			
Passenger Seats. Cloth Seat Trim		-				Satellite Navigation with Traffic Message Channel ³	0		0	0	0
Partial Leather Seat Trim		S			-	SVO Paint	0		0	0	0
S = Standard O = Op	tional A = Ava	ilable –= No	t available								

S = Stantoard O = Optional A = Available = Not available = Not

FORD **SERVICE BENEFITS**

Our Commitment to You | Convenience, Reliability, And no nasty surprises. That's what service should be, And that's exactly what Ford promises when you have your car serviced. Feel at ease knowing that your car is being serviced by factory trained technicians using specialised diagnostic equipment. After all, nobody knows your Ford better than we do. Speak to your participating Ford Dealer today about how we can help you make the most out of your vehicle experience.



PER STANDARD A OR B SCHEDULED SERVICE FOR UP TO 4 YEARS/120,000KMS

Feel at ease knowing that when you purchase a new 2020.5MY Transit onwards or 2020.5MY Transit Custom onwards, for eligible customers, the most you will pay is \$349 for items listed in an A or B standard service for the first 4 years or up to 120,000km, whichever comes first.2.



As a Ford owner you will receive a Five Year / Unlimited Kilometre Ford Express New Vehicle Warranty with your purchase.1 For details about this warranty please visit: www.ford.com.au/owners/warranties

Low Price Tyre Guarantee

We'll match competitor's price on selected tyres we stock.

















Service Loan Car3.



Sat Nav Map Updates3



Brakes Price Promise3.



Vehicle Health Report



Service Calculator³



Genuine Ford Parts



Van Care Roadside Assistance 3.



Peace of Mind Service



Low Price Tyre Guarantee



Online Service Bookings

Now that's what Service should be.

Contact us

If you have any questions or concerns, please contact our Customer Relationship Centre on 13 FORD (13 3673) or email foacust1@ford.com

Running a fleet?

Our Ford Fleet team is here to assist you in any way we can. Please call 1300 13 13 30 or email askfleet@ford.com

Ford For Good

From supporting national causes to community volunteering, we take our social responsibility seriously. Find out more at ford.com.au/about/community



1. Warranty conditions apply, 5 year/unlimited km Ford Express New Vehicle Warranty applies to new, demonstrator and service loaner vehicles delivered from 1 May 2018. Our goods come with consumer guarantees that cannot be excluded under the Australian Consumer Law. Our warranty does not limit and may not exceed your rights under those guarantees. 2. Available at participating Ford Dealers on 2020.5MY Transit onwards and 2020.5MY Transit Custom onwards vehicles first purchased by a Private or Blue Fleet customer or as a dealer demonstrator/serviceloaner (CCLV) vehicle excluding vehicles purchased under Ford's Previlege Club or Ford's Dealership Employee Program. Offer valid for 4 years or 120,000km (whichever occurs first) commencing on the date of delivery to original owner exceeding for demonstrator/service loaner (CCLV) vehicles, in which case it for memorate the date it was first registered by a Dealer As or 8 Scheduled Service items (and Additional Scheduled Maintenance Items) are set out in the Customer Assistance and Warnard Volude with the vehicle, See www.ford.com.au/service/t-and-c for full terms. 3. Available at participating Dealers. See www.ford.com.au/service/ for full terms and conditions. This brochure details specifications and features of the 2020.5MY Transit Range. Some driver assistance features and safety features described in this brochure are designed to function using sensors, whose performance may be affected under certain weather or environmental conditions. Not all features will be available on the entire 2020.5MY Transit Range. Please visit our website www.ford.com.au for more information.

This brochure is designed to provide you with a general introduction to the Ford Products (including available optional equipment) referred to, and should be read in conjunction with the latest specification sheet. Image and Illustrations are for information purposes and are indicative only. Because of changes in conditions and circumstances Ford* reserves the right, subject to all lapplicable laws, at any time, at its discretion, and without notice, to discontinuous or change the features, designs, materials, colours and other specifications and the prices of its products, and to either permanently or temporarily withoriaw any such products from the market without incurring any liability to any prospective purchaseer or purchaseer. The latest specifications sheet should be referred to for information on the availability, ordering and use of features and optional equipment. Always consult an authorised Ford Dealer for the latest information with respect to features, specifications, prices, optional equipment and availability before deciding to place an order.

*FORD MOTOR COMPANY OF AUSTRALIA LIMITED. (A.B.N. 30 004 116 223) Registered Office: Level 1, 600 Victoria St, Richmond, Victoria 3121, Australia.

Click to Request











Transit Custom model range



Transit Custom 340S SWB Van



Transit Custom 340L LWB Van



Transit Custom 340L DCiV Van



Transit Custom Sport 320S Van



Transit Custom Sport 320L DCiV Van

Transit Van, Bus & Cab Chassis model range



Transit 350L LWB RWD Van



Transit 350L LWB FWD Van



Transit 350E RWD Jumbo Van



Transit 410L RWD Bus



Transit 430E RWD Jumbo Van



Transit 430E RWD Single Cab Chassis



Transit 470E RWD Jumbo Van



Transit 470E RWD Single Cab Chassis



Transit 470E RWD Double Cab Chassis

Transit Custom Single Cab & Double Cab in Van Colours









Frozen White

Magnetic^{1.}

Moondust Silver^{1.}

Agate Black Metallic1.

Transit Custom Sport Single Cab & Double Cab in Van Colours



Agate Black Metallic^{1.}



Blue Metallic^{1.}



Frozen White



Magnetic^{1.}



Orange Glow¹



Moondust Silver^{1.}

Transit Van, Bus & Cab Chassis Colours



Frozen White



Moondust Silver^{1.}




Agate Black^{2.}

CHOOSE YOUR LOOK

It all starts with a range of classic Transit Commercial Vehicle range colours and Genuine Ford Accessories to help give you the perfect look to suit your business and style.

Accessories

	Transit Custom 320S SWB & 320L DCiV LWB Sport Van	Transit Custom 340S SWB, 340L LWB & 340L DCIV LWB Van	Transit 350L LWB FWD/RWD Van	Transit 350E, 430E & 470E Jumbo Van	Transit 430E & 470E Single/Double Cab Chassis	Transit 410L LWB RWD Bus
16" Alloy Wheels ²	A ^{5.}	А	А	A ^{5.}	-	А
Alloy Wheel Lock Nuts	A ^{5.}	А	А	A ^{5.}	-	А
Carry Bars (Set of 4)	-	-	А	А	-	А
Electric Trailer Brake Controller	А	А	-	-	-	-
Interior Stowage Rack Kit (Maximum load 50kg)	А	А	А	А	-	А
Floor Mats Front All Weather	А	А	А	А	А	А
Rear Window Protection Grille (Dual Rear Doors Only)	А	А	А	А	-	А
Rear Door Ladder Kit (Low Roof Only)	А	А	-	-	-	-
Rhino Rack Carry Bars, Roof Platform & Ladder Rack System ^{3.}	А	А	-	-	-	-
Tow Pack ^{4.}	А	А	А	А	А	А
Weathershields	А	А	А	А	А	А



16" alloys wheels^{2, 5,}

Stylish alloy wheels to complement your Transit Commercial Vehicle's modern design.



Rear window protection grille

Grille fixes to the inside of rear windows for enhanced security without obscuring rearward vision.



Rear Door Ladder Kit

On Transit Custom, the Rear Door Ladder Kit provides easy access to the roof (suitable for low roof models only).

2020.5MY Transit Custom

Transit Custom Dimensions & Weights

		Custom S SWB		Custom L LWB	Transit Custom Sport	Transit Custom Sport 320L LWB	Transit Custom 340L LWB
	(Mid Roof)	(High Roof)	(Mid Roof)	(High Roof)	320S SWB	DCiV	DCiV
Cargo Dimensions (mm)							
Width - Load Space Between Wheel Arches	1392	1392	1392	1392	1392	1392	1392
Width - Load Space Maximum	1775	1775	1775	1775	1775	1775	1775
Height - Load Space Floor to Roof	1406	1778	1406	1778	1406	1406	1406
Height - Rear Loading Height (Unladen)	564	564	536	536	564	536	536
Length - Load Space Maximum (At Floor)	2554	2554	2921	2921	2554	1944	1944
Length - Load Space Maximum (includes Underseat Storage)	3037	3037	3404	3404	3037	1944	1944
Length - Load Space Maximum (At 1.2m High)	2400	2400	2767	2767	2400	1872	1872
Load Space Maximum (with Bulkhead) (cu.m) ^{1.}	6.0	7.2	6.8	8.3	6.0	4.4	4.4
Load Space SAE (with Bulkhead) (cu.m) ^{2.}	5.7	7.2	6.6	8.2	5.7	6.6	6.6
Load Space VDA (with Bulkhead) (cu.m) ^{2.}	5.4	6.6	6.2	7.7	5.4	4	4
Euro Pallet Capacity (1,200mm x 800mm)	3	3	3	3	3	2	2
Exterior Dimensions (mm)							
Overall Length	49	973	53	340	4973	5340	5340
Overall Width (with / without Side Mirrors Extended)	2272	/2080	2272	/2080	2272 /	2080	2272 / 208
Body Width (mm)	19	86	19	986	19	86	1986
Overall Height - Unladen (with Roof Rack Retracted)	2019.7	2380.7	2017.1	2378.1	2011.2	2023.4	2013.4
Overall Height - Unladen (with Roof Rack Extended)	2145.3	-	2142.5	-	2136.7	2149.1	2138.8
Wheelbase	29	933	33	300	2933	3300	3300
Front Overhang	10	012	10	012	1012	1012	1012
Rear Overhang	10	128	10)28	1028	1028	1028
Width - Side Door Opening (mm)	10	30	10)30	1030	930	930
Height - Side Door Opening (mm)	13	324	13	324	1324	1324	1324
Width - Rear Door Opening (mm)	14	04	14	-04	1404	1404	1404
Height - Rear Door Opening (mm)	1347	1706	1347	1706	1347	1347	1347
Vehicle Masses							
Axle Load - Front / Rear Maximum (kg)	1625	/ 2015	1750	/ 2015	1600 / 1640	1725 / 1725	1750 / 2015
Gross Combined Mass (kg) - Manual / Automatic	5365	/ 4365	5365	/ 4365	4100	5240	4365
Gross Vehicle Mass (kg)	34	-00	34	100	3100	3200	3400
Kerb Weight ^{3.} - Manual / Automatic	2013 / 2061	2047/2095	2070 / 2118	2106 / 2154	2054	2231	2251
Maximum Payload ^{4.} - Manual / Automatic	1387 / 1339	1421 / 1373	1330 / 1282	1366 / 1318	1046	969	1149
Maximum Braked Towing Capacity ^{s.} - Manual / Automatic	2500	/2000	2800	/2000	1800	1800	1800
Maximum Unbraked Towing Capacity	7	50	7	50	75	50	750
Max Roof Load (kg)	1	00	1	00	10	00	100

2020.5MY Transit Custom

	Transit Custom 340S SWB (Low Roof) (High Roof)	Transit Custom 340L LWB (Low Roof) (High Roof)	Transit Custom Transit Custor Sport 320S SWB Sport 320L LW (Low Roof) DCiV (Low Roo	
Engine	(LOW ROOT) (TIIgHTROOT)	(LOW ROOT) (TIIgITROOT)	(201111001)	.,
2.0L EcoBlue Engine	S	S	S	S
Battery	Single	Single	Single	Single
Auto Stop/Start ^{6.}	S	S	S	S
Power – Maximum (DIN)	125kW @ 3,500rpm	125kW @ 3,500rpm	136kW @ 3,500rpm	125kW @ 3,500rpm
Torque – Maximum (DIN), Valves	390Nm @ 1,500 - 2,000rpm, 16	390Nm @ 1,500 - 2,000rpm, 16	405Nm @ 1,500 - 2,000rpm, 16	390Nm @ 1,500 - 2,000rpn 16
Transmission				
6-speed Manual	S	S	N/A N/A	N/A
6-speed Automatic	0	0	S S	S
Transmission ratios				
1st- Manual / Automatic	3.583 / 4.484	3.583 / 4.484	3.583 / 4.484	3.583 / 4.484
2nd – Manual / Automatic	1.864 / 2.872	1.864 / 2.872	1.864 / 2.872	1.864 / 2.872
3rd – Manual / Automatic	1.156 / 1.842	1.156 / 1.842	1.156 / 1.842	1.156 / 1.842
4th – Manual / Automatic	0.816 / 1.414	0.816 / 1.414	0.816 / 1.414	0.816 / 1.414
5th – Manual / Automatic	0.886 / 1.000	0.886 / 1.000	0.886 / 1.000	0.886 / 1.000
6th – Manual / Automatic	0.737 / 0.742	0.737 / 0.742	0.737 / 0.742	0.737 / 0.742
Final Drive – Manual / Automatic	3.940 / 3.650	4.430 / 3.650	3.940 / 3.651	4.430 / 3.651
Reverse – Manual / Automatic	1.423 / 2.882	1.423 / 2.882	1.423 / 2.882	1.423 / 2.882
Fuel Economy & Emissions				
Fuel	Diesel	Diesel	Diesel	Diesel
Combined Fuel Economy (L/100km) – Manual/Automatic ^{7,}	6.6 / 7.2	6.5 / 7.2 6.6 / 7.3	7.2 7.3	7.3
CO2 Emissions (g/km) – Manual/Automatic ^{7.}	169 / 186 172 / 187	174 / 197 182 / 197	N/A N/A	N/A
Fuel Tank Capacity (Litres)	72	72	72	72
AdBlue® Tank Capacity (Litres)	21	21	21	21
Brakes				
Front Disc Brakes	288mm	308mm	308mm	308mm
Rear Disc Brakes	288mm	288mm	288mm	288mm
Suspension / Steering				
Front – Independent MacPherson Struts, Variable Rate Coil Springs, Stabiliser Bar and Gas Pressured Shock Absorbers	S	S	S	S
Rear – Single Leaf Springs, Gas Pressurised Shock Absorbers	S	S	S	S
Power Assisted Steering	S	S	S	S
Wheels & Tyres			'	'
Wheel size / type - Standard	6.5" x 15" Steel wheels (Manual) 6.5" x 16" Steel wheels (Automatic)	6.5" x 16" Steel wheels 17" Black/Machined Alloy Wheels		6.5" x 16" Steel wheels
Wheel size / type – Option	6.5" x 16" Alloy wheels	6.5" x 16" Alloy wheels	5" x 16" Alloy wheels N/A	
Tyre Size		(15" wheels) (16" wheels)		
Turning Circle – Kerb to kerb (m)	11.6 11.6 (16" wheels)	12.8 (16" wheels)	11.8 (17" wheels) 13.0 (17" wheels)	
Spare Wheel Type	Steel	Steel	Steel 17"	Steel
Rear Wheel Configuration	Single	Single	Single	Single

2020.5MY Transit Custom

	Transit Custom 340S SWB (Low Roof) (High Roof	Transit Custom 340L LWB) (Low Roof) (High Roof)	Transit Custom Sport 320S SWB (Low Roof)	Sport 320L LWB	Transit Custom 340L LWB DCiV (Low Roof)
Safety, Security & Driver Assistance	(LOW NOOL) (INGILITOOL	, (LOW NOOT) (TIISTINGOT)	(========		
6 Airbags - Driver, Front Passenger, Front Side Curtain & Front Side Seat	S	S	:	S	S
Adaptive Cruise Control®.	S	S		S	S
<u> </u>	S	S		S	S
Automatic High Beam Control					
Automatic Headlamps ^{8.}	S	S		S	S
Automatic Rain-Sensing Wipers ^{8.}	S	S		S	S
Autonomous Emergency Braking with Pedestrian Detection ^{8.}	S	S		S	S
Blind Spot Monitoring System ^{8.}	S	S		S	S
Cruise Control with Adjustable Speed Limiting Device (ASLD)	S	S		S	S
Driver Impairment Monitor ^{8.}	S	S		S	S
Dynamic Stability Control (DSC) incorporating Anti-Lock Break System ^{8.}	S	S		S	S
Emergency Brake Assist (EBA) ^{8.}	S	S		S	S
Electronic Brakeforce Distribution (EBD) ^{8.}	S	S		S	S
Emergency Brake Light	S	S		S	S
Front Parking Sensors ^{8.}	S	S		S	S
Heated Windshield	S	S		S	S
Hill Launch Assist ^{8.}	S	S		S	S
Instrument Cluster with 4.2" Colour Screen	S	S		S	S
Lane Keeping Aid ^{8.}	S	S		S	S
Load Adaptive Control®.	S	S		S	S
MyKey TM	S	S		S	S
Perimeter Alarm	S	S		S	S
Rear Cross Traffic Alert ^{8.}	S	S		S	S
Rear Parking Sensors	S	S		S	S
Rear Window Defroster	S	S		S	S
Reverse Camera ^{8.}	S	S		S	S
Remote Keyless Entry - 2 Fobs	S	S		S	S
Roll Over Mitigation ^{8.}	S	S		S	S
Side Wind Stabilisation ^{8.}	S	S		S	S
Traction Control System ^{8.}	S	S		S	S
Trailer Sway Control ^{8.}	S	S		S	S
Tyre Pressure Monitoring System (TPMS)	-	-		S	_
Interior Features					
Seating					
Cloth Seat Trim	S	S		-	S
Driver 10-Way Manual Seat (Fore/Aft, Recline, Up/ Down, Cushion Tilt, Lumbar Adjust)	S	S		-	S
Driver 10-Way Power Driver's Seat	-	-		S	-
Driver Arm Rest	S	S		S	S
Dual Front Passenger Fixed Seats with 2-way manual adjustment	S	S	S	-	S
Heated Driver and Passenger Seats	S	S		S	S
Partial Leather Seat Trim	-	-		S	-
Three Rear seating capacity	-	-	-	S	S
Under Seat Stowage Compartment (Passenger side)	S	S	S	-	S

2020.5MY Transit Custom

Specifications CDV Transit Custom 2020.5MY

Combrid & Convenience	Comfort & Convenience 2nd/3rd Row Courtesy Lamp Air Conditioning - Manual Front Single Zone Floorwell Lights - Fold Down Tray Table Leather Wrapped Steering Wheel S Lighting - Dual Front Overhead S Power - 3 x 12V Sockets (Interior + Rear Cargo Area) Fower Front Windows (Auto Up/Down for Driver) S Sports interior trim (Gloss Black IP insert, Chrome Vent surrounds) Tachometer S Telescopic and Tilt Adjustable Steering Column S Storage & Carrying	- S - S S	-		
2nd/3rd Row Courtey Lamp	2nd/3rd Row Courtesy Lamp - Air Conditioning - Manual Front Single Zone S Floorwell Lights - Fold Down Tray Table S Leather Wrapped Steering Wheel S Lighting - Dual Front Overhead S Power - 3 x 12V Sockets (Interior + Rear Cargo Area) S Power - 230V (150W) Power Inverter S Power Front Windows (Auto Up/Down for Driver) S Sports interior trim (Gloss Black IP insert, Chrome Vent surrounds) Tachometer S Telescopic and Tilt Adjustable Steering Column S Trip Computer with Digital Speedometer S Storage & Carrying	S - S S		S	
Air Conditioning - Manual Front Single Zone	Air Conditioning - Manual Front Single Zone Floorwell Lights - Fold Down Tray Table Leather Wrapped Steering Wheel S Lighting - Dual Front Overhead S Power - 3 x 12V Sockets (Interior + Rear Cargo Area) S Power - 230V (150W) Power Inverter S Power Front Windows (Auto Up/Down for Driver) S Sports interior trim (Gloss Black IP insert, Chrome Vent surrounds) Tachometer S Telescopic and Tilt Adjustable Steering Column S Storage & Carrying	- S S		-	S
Pearwest Lights	Floorwell Lights - Fold Down Tray Table S Leather Wrapped Steering Wheel S Lighting - Dual Front Overhead S Power - 3 x 12V Sockets (Interior + Rear Cargo Area) S Power - 230V (150W) Power Inverter S Power Front Windows (Auto Up/Down for Driver) S Sports interior trim (Gloss Black IP insert, Chrome Vent surrounds) - Tachometer S Telescopic and Tilt Adjustable Steering Column S Trip Computer with Digital Speedometer S Storage & Carrying	S S		S	S
Leather Wrapped Steering Wheel	Leather Wrapped Steering Wheel S Lighting - Dual Front Overhead S Power - 3 x 12V Sockets (Interior + Rear Cargo Area) S Power - 230V (150W) Power Inverter S Power Front Windows (Auto Up/Down for Driver) S Sports interior trim (Gloss Black IP insert, Chrome Vent surrounds) - Tachometer S Telescopic and Tilt Adjustable Steering Column S Trip Computer with Digital Speedometer S Storage & Carrying	S		S	S
Settings	Lighting - Dual Front Overhead S Power - 3 x 12V Sockets (Interior + Rear Cargo Area) S Power - 230V (150W) Power Inverter S Power Front Windows (Auto Up/Down for Driver) S Sports interior trim (Gloss Black IP insert, Chrome Vent surrounds) S Tachometer S Telescopic and Tilt Adjustable Steering Column S Trip Computer with Digital Speedometer S Storage & Carrying			S	S
Power - 3 x 12V Sockets (Interdor + Rear Cargo Area) S S S S S S S S S	Power - 3 x 12V Sockets (Interior + Rear Cargo Area) S Power - 230V (150W) Power Inverter S Power Front Windows (Auto Up/Down for Driver) S Sports interior trim (Gloss Black IP insert, Chrome Vent surrounds) Tachometer S Telescopic and Tilt Adjustable Steering Column S Trip Computer with Digital Speedometer S Storage & Carrying			S	S
Power - 230V (150W) Power Inverter	Power - 230V (150W) Power Inverter S Power Front Windows (Auto Up/Down for Driver) S Sports interior trim (Gloss Black IP insert, Chrome Vent surrounds) Tachometer S Telescopic and Tilt Adjustable Steering Column S Trip Computer with Digital Speedometer S Storage & Carrying	S		S	S
Power Front Windows (Auto Up/Down for Driver)	Power Front Windows (Auto Up/Down for Driver) Sports interior trim (Gloss Black IP insert, Chrome Vent surrounds) Tachometer S Telescopic and Tilt Adjustable Steering Column S Trip Computer with Digital Speedometer S Storage & Carrying	S		S	S
Section Sect	Sports interior trim (Gloss Black IP insert, Chrome Vent surrounds) Tachometer S Telescopic and Tilt Adjustable Steering Column S Trip Computer with Digital Speedometer S Storage & Carrying	S		S	S
Vanis Lurroundis	Vent surrounds) Tachometer S Telescopic and Tilt Adjustable Steering Column S Trip Computer with Digital Speedometer S Storage & Carrying	S		S	S
Telescopic and Tilt Adjustable Steering Column	Telescopic and Tilt Adjustable Steering Column S Trip Computer with Digital Speedometer S Storage & Carrying	-			-
Trip Computer with Digital Speedometer	Trip Computer with Digital Speedometer S Storage & Carrying				
Storage & Carrying	Storage & Carrying				
Bottle Holders - Two 2-Litre		S		S	S
Cup Holders - 2	Bottle Holders - Two 2-I itre				
Door Storage Pockets		S		S	S
Double Cabin Van Moulded Bulkhead S S S Dual Side Load Doors with 2nd Row Flip-Open Side Windows on LHS/RHS Floor - Rubber (Front) S S S S S S S S Floor - Rubber (Front) S S S S S S S S S Floor - Rubber (Front) S S S S S S S S S S S S S S S S S S S	Cup Holders - 2 S	S		S	S
Dual Side Load Doors with 2nd Row Flip-Open Side Windows on LHS/RHS Floor - Rubber (Front)	Door Storage Pockets S	S		S	S
Windows on LHS/RHS	Double Cab in Van Moulded Bulkhead -	-	-	S	S
Full Width Steel Bulkhead with Window and Load-Through Hatch S			-	S	S
Through Hatch S	Floor - Rubber (Front) S	S		S	S
Kerbside Load Door S S S - - Load Area Protection Kit (includes Side Wall Plywood Liner) S S S - - Load Area Compartment Light - Halogen S S - - S Load Area Compartment Light - LED - <td< td=""><td></td><td>S</td><td>S</td><td>-</td><td>-</td></td<>		S	S	-	-
Load Area Protection Kit (includes Side Wall Plywood Liner) S S -	Integrated Roof Rack (130kg Capacity) S -	S -		S	S
Wall Plywood Liner) S	Kerbside Load Door S	S	S	-	-
Load Area Compartment Light - LED S S - Load Area with 6x Compartment Tie Downs S S S Load Area with 8x Compartment Tie Downs S S S S S S S S Load Area with 8x Compartment Tie Downs S S S S S S S S S S S S S S S S S S S		S	S	-	-
Load Area with 6x Compartment Tie Downs -	Load Area Compartment Light - Halogen S	S		-	S
Load Area with 8x Compartment Tie Downs S S S S S Load Floor Lining S S S S S Locking Glove Box - With Lid & A4 Hanging File Storage Capability S S S S S S S S S S S S S S S S S S S	Load Area Compartment Light - LED -	-		S	-
Load Floor Lining S S S S S S S Cacking Glove Box - With Lid & A4 Hanging File S S S S S S S S S S S S S S S S S S S	Load Area with 6x Compartment Tie Downs		-	S	S
Locking Glove Box - With Lid & A4 Hanging File S S S S S S S S S S S S S S S S S S S	Load Area with 8x Compartment Tie Downs S	S	S	_	-
Storage Capability Rear Twin Barn Door with Window (180° Opening) S S S S Audio, Communications & Instruments FordPass Connect - Embedded Modem® S S S S S S S S S S S S S	Load Floor Lining S	S		S	-
Audio, Communications & Instruments FordPass Connect - Embedded Modem ^a S S S S 2x USB Ports vt S S S 4 Speakers (2 Woofers, 2 Tweeters) S S S S 8.0" Multi-functional Touchscreen Display S S S S Apple CarPlay™ and Android Auto™ integration S S S S DAB+/AM/FM Radio S S S S Steering Wheel Mounted Audio Controls S S S S		S		S	S
FordPass Connect - Embedded Modem ^a S S S 2x USB Ports vt S S S 4 Speakers (2 Woofers, 2 Tweeters) S S S S 8.0" Multi-functional Touchscreen Display S S S S Apple CarPlay TM and Android Auto TM integration S S S S DAB+/AM/FM Radio S S S S Steering Wheel Mounted Audio Controls S S S	Rear Twin Barn Door with Window (180° Opening)	S		S	S
2x USB Ports vt S S S 4 Speakers (2 Woofers, 2 Tweeters) S S S S 8.0" Multi-functional Touchscreen Display S S S S Apple CarPlay™ and Android Auto™ integration S S S S DAB+/AM/FM Radio S S S S Steering Wheel Mounted Audio Controls S S S S	Audio, Communications & Instruments				
4 Speakers (2 Woofers, 2 Tweeters) S S S S 8.0" Multi-functional Touchscreen Display S S S S Apple CarPlay™ and Android Auto™ integration S S S S DAB+/AM/FM Radio S S S S Steering Wheel Mounted Audio Controls S S S S	FordPass Connect - Embedded Modem ^{9.} S	S		S	S
8.0" Multi-functional Touchscreen Display S S S Apple CarPlay™ and Android Auto™ integration S S S DAB+/AM/FM Radio S S S S Steering Wheel Mounted Audio Controls S S S S	2x USB Ports vt	S		S	S
8.0" Multi-functional Touchscreen Display S S S Apple CarPlay™ and Android Auto™ integration S S S DAB+/AM/FM Radio S S S S Steering Wheel Mounted Audio Controls S S S S	4 Speakers (2 Woofers, 2 Tweeters) S	S		S	S
Apple CarPlay™ and Android Auto™ integration S S S DAB+/AM/FM Radio S S S S Steering Wheel Mounted Audio Controls S S S S		S		S	S
DAB+/AM/FM Radio S S S Steering Wheel Mounted Audio Controls S S S					
Steering Wheel Mounted Audio Controls S S S S					
$SYNC@3^{10}$ with AppLink TM S S S S					

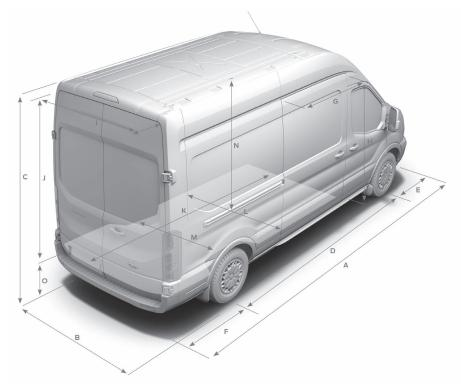
S = Standard O = Factory Option that can be ordered before a vehicle is manufactured A = Accessory that can be added at any time P = Part of a Pack

9. Use of FordPass is subject to the FordPass Terms and Privacy Policy and the Connected Vehicle Terms and Privacy Policy available on ford.com.au/fordpass and requires a compatible mobile device, internet access and software (including software updates from time to time). You are responsible for internet access, mobile network data and voice call services required for your use of the FordPass App on your mobile device, including associated fees. The FordPass Connect Modern and FordPass App can only work when connected to the telecommunications network. Ford cannot guarantee that FordPass will be in fully operating condition at all times and the FordPass App may be unavailable or particular FordPass services interrupted. Ford is not responsible for any limitations or restrictions of the telecommunications network or of your mobile device. 10. Not all SYNC® features are compatible with all phones. For compatibility, see www.ford.com.au/sync.

2020.5MY Transit Custom

	Transit Custom 340S SWB (Low Roof) (High Ro	Transit Custom 340L LWB pof) (Low Roof) (High Roo		Sport 320L LWB	
Lights / Visibility					
Bi-Xenon HID Headlamps with Static Bending & LED DTRL	-	-		S	-
Daytime Running Lamps (Halogen)	S	S		-	S
Front Fog Lamps (Halogen)	S	S		S	S
'Follow-Me-Home' Headlight Function	S	S		S	S
Front Variable Intermittent Wipers	S	S		S	S
Headlights (Halogen)	S	S		-	S
High Mounted Stop Light	S	S		S	S
Manual Headlight Levelling	S	S		S	S
Power and Heated Exterior Mirrors (with Side Indicators)	S	S		S	S
Sports Kit					
Body Coloured Bumper/Rear Bumper/Bodyside Moulding	-	-		S	-
Body Coloured Mirrors	-	-		S	-
Sports Body Kit (Front/Rear)	-	-		S	-
Unique Body Stripe/Sport Decals	-	-		S	-
Regular Production Options ^{11.}					
Dual Side Load Doors (No Windows) ^{11.}	0 0	0 0	0	-	-
Dual Side Load Doors (With Windows) ^{11.}	0 -	0 -	0	-	-
Prestige Paint ^{11.}	0	0	0	0	0
Rear Liftgate Style Door (in lieu of Twin Hinged) ^{11.}	0 -	0 -	0	0	0
Satellite Navigation with Traffic Message Channel & Integrated Voice Control ^{11.}	0	0		S	0
Special Vehicle Options (SVO) Paint ^{11.}	0	0	N/A	N/A	0
Window on Side Load Door (LHS only)11.	0	0		0	0

T R A N S I T $\,$ V A N 2020.5MY Transit Van



Transit Van Dimensions & Weights

			it 350L WD Van		it 350L WD Van	Transit 350E RWD Jumbo	Transit 430E RWD Jumbo	Transit 470E RWD
		(Mid Roof)	(High Roof)	(Mid Roof)	(High Roof)	Van	Van	Jumbo Van
Ext	erior Dimensions (mm)							
Α	Length - Overall	5981	5981	5981	5981	6704	6704	6704
В	Width - Overall with/without Side Mirrors Extended	2474 / 2112	2474 / 2112	2474 / 2112	2474 / 2112	2474 / 2112	2474 / 2112	2474 / 2112
С	Height - Overall (Unladen)	2543	2782	2541	2780	2790	2790	2790
D	Wheelbase	3750	3750	3750	3750	3750	3750	3750
Е	Overhang - Front	1023	1023	1023	1023	1023	1023	1023
F	Overhang - Rear	1208	1208	1208	1208	1931	1931	1931
G	Width - Side Door Opening	1300	1300	1300	1300	1300	1300	1300
Н	Height - Side Door Opening	1600	1600	1700	1700	1600	1600	1600
1	Width - Rear Door Opening	1565	1565	1565	1565	1565	1565	1565
J	Height - Rear Door Opening	1648	1887	1748	1987	1887	1887	1887
ı	Front Track	1732	1732	1732	1732	1732	1740	1740
J	Rear Track	1759	1759	1759	1759	1759	1670	1670
Car	go Dimensions (mm)							
М	Width - Load Space Between Wheel Arches	1392	1392	1392	1392	1392	1154	1154
L	Width - Load Space Maximum	1784	1784	1784	1784	1784	1784	1784
N	Height - Load Space Floor to Roof	1786	2025	1886	2125	2025	2025	2025
K	Length - Load Space Maximum (At Floor)	3494	3494	3494	3494	4217	4217	4217
	Length - Load Space Maximum (At 1.2M High)	3350	3350	3350	3350	4073	4073	4073
	Load Space Maximum (cu.m) ¹ Single Side Load Door (with Bulkhead)	11	12.4	11.5	13	15.1	15.1	15.1
	Load Space VDA (cu.m) ² Single Side Load Door (with Bulkhead)	10.2	11.5	10.8	12	14.1	14.1	14.1
	Euro Pallet (1000mm Load) Capacity	4	4	4	4	5	5	5

2020.5MY Transit Van

	Transit 350L LWB RWD Van (Mid Roof)	Transit 350L LWB RWD Van (High Roof)	Transit 350L LWB FWD Van (Mid Roof)	Transit 350L LWB FWD Van (High Roof)	Transit 350E RWD Jumbo Van	Transit 430E RWD Jumbo Van	Transit 470E RWD Jumbo Van
Vehicle Masses							
Axle Load - Front / Rear Maximum	1850/2250	1850/2250	1850/2250	1850/2250	1750/2250	1850/3100	1850/3100
Gross Combined Mass (kg) (Manual / Auto)	5650 / 6100	5650 / 6100	4250	4250	5650 / 6100	6100	7000
Gross Vehicle Mass (kg)	3550	3550	3550	3550	3550	4300	4490
Kerb Weight ^{3.} (Manual / Auto)	2299 / 2448	2343 / 2492	2255	2300	2450 / 2636	2787	2618
Payload ^{4.} - Maximum (Manual / Auto)	1251 / 1102	1207 / 1058	1295	1250	1100 / 914	1513	1872
Towing Capacity ^{5.} - Maximum (kg) Braked (Manual / Auto)"	2750 / 2800	2750 / 2800	1700	1700	2750 / 2800	2400	3500
Towing Capacity - Maximum (kg) Unbraked (Manual / Auto)	750	750	750	750	750	750	750
Engine							
2.0L EcoBlue Engine	S	S	S	S	S	S	S
Power – Maximum (DIN)	125kW @ 3,500rpm	125kW @ 3,500rpm	125kW @ 3,500rpm	125kW @ 3,500rpm	125kW @ 3,500rpm	125kW @ 3,500rpm	125kW @ 3,500rpm
Torque – Maximum (DIN), Valves				390Nm @ 1,600 - 2,300rpm, 16			390Nm @ 1,600 - 2,300rpm, 16
Drive Configuration	RWD	RWD	FWD	FWD	RWD	RWD	RWD
Battery	Twin	Twin	Twin	Twin	Twin	Twin	Twin
Auto Stop/Start ^{6.}	S	S	S	S	S	S	S
Transmission							
6-speed Manual	S	S	-	-	-	-	S
6-speed Automatic	-	-	S	S	-	-	-
10-speed Automatic	0	0	-	-	S	S	-
Transmission ratios							
1st (6-Speed Manual)	5.70	5.70	-	-	-	-	5.44
2nd (6-Speed Manual)	2.97	2.97	-	-	-	-	2.84
3rd (6-Speed Manual)	1.80	1.80	-	-	-	-	1.72
4th (6-Speed Manual)	1.28	1.28	-	-	-	-	1.22
5th (6-Speed Manual)	1.00	1.00	-	-	-	-	1.00
6th (6-Speed Manual)	0.78	0.78	-	-	-	-	0.79
Final Drive (6-Speed Manual)	3.15	3.15	-	-	-	-	4.10
Reverse (6-Speed Manual)	5.17	5.17	-	-	-	-	4.94
1st (6-Speed Automatic)	-	-	4.48	4.48	-	-	-
2nd (6-Speed Automatic)	-	-	2.87	2.87	-	-	-
3rd (6-Speed Automatic)	-	-	1.84	1.84	-	-	-
4th (6-Speed Automatic)	-	-	1.41	1.41	-	-	-
5th (6-Speed Automatic)	-	-	1.00	1.00	-	-	-
6th (6-Speed Automatic)	-	-	0.74	0.74	-	-	-
Final Drive (6-Speed Automatic)	-	-	3.65	3.65	-	-	-
Reverse (6-Speed Automatic)	-	-	2.88	2.88	-	-	-
1st (10-Speed Automatic)	4.70	4.70	-	-	4.70	4.70	-
2nd (10-Speed Automatic)	2.99	2.99	-	-	2.99	2.99	-

2020.5MY Transit Van

	Transit 350L LWB RWD Van (Mid Roof)	Transit 350L LWB RWD Van (High Roof)	Transit 350L LWB FWD Van (Mid Roof)	Transit 350L LWB FWD Van (High Roof)	Transit 350E RWD Jumbo Van	Transit 430E RWD Jumbo Van	Transit 470E RWD Jumbo Van
3rd (10-Speed Automatic)	2.15	2.15	-	-	2.15	2.15	-
4th (10-Speed Automatic)	1.77	1.77	-	-	1.77	1.77	-
5th (10-Speed Automatic)	1.52	1.52	-	-	1.52	1.52	-
6th (10-Speed Automatic)	1.28	1.28	-	-	1.28	1.28	-
7th (10-Speed Automatic)	1.00	1.00	-	-	1.00	1.00	-
8th (10-Speed Automatic)	0.85	0.85	-	-	0.85	0.85	-
9th (10-Speed Automatic)	0.69	0.69	-	-	0.69	0.69	-
10th (10-Speed Automatic)	0.64	0.64	-	-	0.64	0.64	-
Final Drive (10-Speed Automatic)	3.73	3.73	-	-	3.73	3.73	-
Reverse (10-Speed Automatic)	4.87	4.87	-	-	4.87	4.87	-
Fuel Economy & Emissions ^{7.}							
Fuel	Diesel	Diesel	Diesel	Diesel	Diesel	Diesel	Diesel
Fuel Tank Capacity (Litres)	95	95	72	72	95	95	95
AdBlue® Tank Capacity (Litres)	21	21	21	21	21	21	21
Brakes							
Front and Rear Disc Brakes	S	S	S	S	S	S	S
Suspension							
Front - Independent MacPherson Struts	S	S	S	S	S	S	S
Rear - Single Leaf Springs	S	S	S	S	S	S	S
Steering				1			
Power Assisted Steering	S	S	S	S	S	S	S
Tilt/Telescopic Steering	S	S	S	S	S	S	S
Turning Circle - Kerb to kerb (m)	13.3	13.3	13.3	13.3	13.3	13.3	13.3
Wheels & Tyres				T			
Wheel Size	6.5 x 16"	6.5 x 16"	6.5 x 16"	6.5 x 16"	6.5 x 16"	6 x 16"	6 x 16"
Wheel Type	Steel	Steel	Steel	Steel	Steel	Steel	Steel
Tyre Size	235/65 R16	235/65 R16	235/65 R16	235/65 R16	235/65 R16	195/75 R16	195/75 R16
Rear Wheel Configuration	Single	Single	Single	Single	Single	Dual	Dual
Spare Wheel	Conventional Steel	Conventional Steel	Conventional Steel	Conventional Steel	Conventional Steel	Conventional Steel	Conventional Steel
Safety, Security & Driver Assistance							
Adaptive Cruise Control ^{8.}	S	S	S	S	S	S	S
Airbags - Driver & Front Passenger	S	S	S	S	S	S	S
Airbags - Front Side Curtain	S	S	S	S	S	S	S
Airbags - Front Side Seat	S	S	S	S	S	S	S
Autonomous Emergency Braking (AEB) with Pedestrian Detection ^{8.}	S	S	S	S	S	S	S
BLIS with rear Cross Traffic Alert (CTA) ^{8.}	S	S	S	S	S	S	S
Bonnet Release - Key Operated	S	S	S	S	S	S	S
Brakes - Electronic Brakeforce Distribution (EBD) ^{8.}	S	S	S	S	S	S	S
Brakes - Emergency Brake Assist (EBA) ^{8.}	S	S	S	S	S	S	S

2020.5MY Transit Van

	Transit 350L LWB RWD Van (Mid Roof)	Transit 350L LWB RWD Van (High Roof)	Transit 350L LWB FWD Van (Mid Roof)	Transit 350L LWB FWD Van (High Roof)	Transit 350E RWD Jumbo Van	Transit 430E RWD Jumbo Van	Transit 470E RWD Jumbo Van
Dynamic Stability Control (DSC) incorporating Anti-Lock Brake System ^{e.}	S	S	S	S	S	S	S
Emergency Brake Light	S	S	S	S	S	S	S
First Aid Kit	-	-	-	-	-	-	-
Hill Launch Assist ^{8.}	S	S	S	S	S	S	S
Lane Keeping Aid with Lane Departure Warning ^{8.}	S	S	S	S	S	S	S
Load Adaptive Control ^{8.}	S	S	S	S	S	S	S
MyKey	S	S	S	S	S	S	S
Perimeter Anti-Theft Alarm	S	S	S	S	S	S	S
Rear Window Defroster	S	S	S	S	S	S	S
Remote Keyless Entry - 2 Fobs	S	S	S	S	S	S	S
Reverse Camera with Front & Rear Parking Sensors®.	S	S	S	S	S	S	S
Roll Over Mitigation ^{8.}	S	S	S	S	S	S	S
Side Wind Stabilisation ^{8.}	S	S	S	S	S	S	S
Tool Kit	S	S	S	S	S	S	S
Traction Control System ^{8.}	S	S	S	S	S	S	S
Trailer Sway Control ^{8.}	S	S	S	S	S	S	S
Traffic Sign Recognition ^{8.}	S	S	S	S	S	S	S
Twin Stage Locking	S	S	S	S	S	S	S
Vehicle Maintenance Monitor ^{a.}	S	S	S	S	S	S	S
Interior Features							
Comfort & Convenience							
4.2" Colour Cluster Screen	S	S	S	S	S	S	S
Air Conditioning - Manual Front Single Zone	S	S	S	S	S	S	S
Air Pollen Filter	S	S	S	S	S	S	S
Drivers Armrest	S	S	S	S	S	S	S
Glass - Tinted	S	S	S	S	S	S	S
Header Courtesy Light	S	S	S	S	S	S	S
KPH Speedometer	S	S	S	S	S	S	S
Leather Wrapped Steering Wheel with Cruise Control and SYNC® Control Buttons. Reach and Height Adjustable.	S	S	S	S	S	S	S
Power - 12V Power Socket in Rear Compartment	: S	S	S	S	S	S	S
Power - 230V (400W) Power Inverter (With Universal Socket)	S	S	S	S	S	S	S
Sealed Floor - Partial Rubber, Easy Cleaning	S	S	S	S	S	S	S
Trip Computer	S	S	S	S	S	S	S
Windows - Power Front (Driver Side One Touch Up/Down)	S	S	S	S	S	S	S

2020.5MY Transit Van

Specifications CDV Transit 2020.5MY

	Transit 350L LWB RWD Van (Mid Roof)	Transit 350L LWB RWD Van (High Roof)	Transit 350L LWB FWD Van (Mid Roof)	Transit 350L LWB FWD Van (High Roof)	Transit 350E RWD Jumbo Van	Transit 430E RWD Jumbo Van	Transit 470E RWD Jumbo Van
Seating							
Dual Front Passenger Fixed Seats with 2-way Manual Adjustment and Under Seat Stowage Compartment	S	S	S	S	S	S	S
Heated Driver and Passenger Seats	S	S	S	S	S	S	S
Single Driver 10-way Manual Adjustment, Arm Rest and Lumbar with Cushion Tilt	S	S	S	S	S	S	S
Single Front Passenger Seat (in lieu of Dual Front)	0	0	0	0	0	0	0
Trim - Cloth	S	S	S	S	S	S	S
Storage							
Bottle Holders - Two 2 Litre	S	S	S	S	S	S	S
Bulkhead - Full Width Steel with Window	S	S	S	S	S	S	S
Cup Holders - 2	S	S	S	S	S	S	S
Door - Storage Pockets (Fit A4 Clipboard and 2 Litre Bottle)	S	S	S	S	S	S	S
Glove Box with Lockable Lid	S	S	S	S	S	S	S
Load Area Protection Kit	S	S	S	S	S	S	S
Load Compartment Lamp	S	S	S	S	S	S	S
Load - Compartment Tie Downs (10)	S	S	S	S	S	S	S
Audio, Communications & Instruments							
2x USB Ports	S	S	S	S	S	S	S
4 Speakers (2 Woofers, 2 Tweeters)	S	S	S	S	S	S	S
6 Speakers	-	-	-	-	-	-	-
Audio - DAB+/AM/FM Radio	S	S	S	S	S	S	S
Audio - Steering Wheel Mounted Controls	S	S	S	S	S	S	S
Floating 8.0' Capacitive Touch Screen	S	S	S	S	S	S	S
FordPass Connect - Embedded Modem ^{9.}	S	S	S	S	S	S	S
Satellite Navigation with TMC & Enhanced Voice Control	0	0	0	0	0	0	0
SYNC®3 ^{10.} Connectivity System with Applink™	S	S	S	S	S	S	S
Exterior Features							
Styling							
Black Grille/Rear Bumper/Bodyside Moulding/ Handles/Mirror	S	S	S	S	S	S	S
Mudflaps - Front	S	S	S	S	S	S	S
Mudflaps - Rear	S	S	S	S	S	S	S
Partial Body Colour Front Bumper	S	S	S	S	S	S	S
Shielded Deadlocks	S	S	S	S	S	S	S
Trapezoidal 3-Bar Black Grille	S	S	S	S	S	S	S

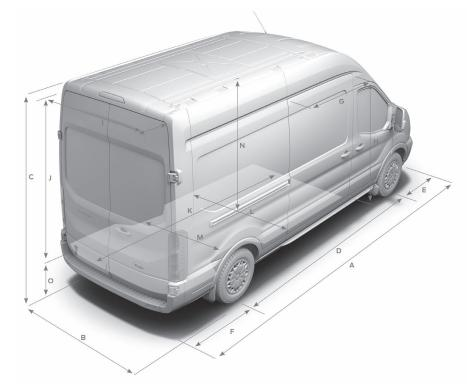
9. Use of FordPass is subject to the FordPass Terms and Privacy Policy and the Connected Vehicle Terms and Privacy Policy available on ford.com.au/fordpass and requires a compatible mobile device, internet access and software (including software updates from time to time). You are responsible for internet access, mobile network data and voice call services required for your use of the FordPass App on your mobile device, including associated fees. The FordPass Connect Modern and FordPass App can only work when connected to the telecommunications network. Ford cannot guarantee that FordPass will be in fully operating condition at all times and the FordPass App may be unavailable or particular FordPass services interrupted. Ford is not responsible for any limitations or restrictions of the telecommunications network or of your mobile device. 10. Not all SYNC® features are compatible with all phones. For compatibility, see www.ford.com.au/sync.

S = Standard O = Factory Option that can be ordered before a vehicle is manufactured

2020.5MY Transit Van

	Transit 350L LWB RWD Van (Mid Roof)	Transit 350L LWB RWD Van (High Roof)	Transit 350L LWB FWD Van (Mid Roof)	Transit 350L LWB FWD Van (High Roof)	Transit 350E RWD Jumbo Van	Transit 430E RWD Jumbo Van	Transit 470E RWD Jumbo Van
Lights							
Auto Headlamps	S	S	S	S	S	S	S
Auto High Beam	S	S	S	S	S	S	S
Front Fog Lamps	S	S	S	S	S	S	S
Headlights - Follow-Me-Home	S	S	S	S	S	S	S
Headlights - Halogen with Daytime Running Lights	S	S	S	S	S	S	S
Headlights - Levelling Manual	S	S	S	S	S	S	S
High Mounted Stop Light	S	S	S	S	S	S	S
Lights - Side Marker Lights	-	-	-	-	S	S	S
Quad beam Headlamps	S	S	S	S	S	S	S
Rear Door Edge Reflector Strip	S	S	S	S	S	S	S
Roof Marker Lamps	-	-	-	-	-	S	S
Visibility							
Heated Windshield	S	S	S	S	S	S	S
Mirrors - Heated, Electrically Operated with Side Indicators	S	S	S	S	S	S	S
Mirrors - Power Foldable, Heated, Electrically Operated with Side Indicators	S	S	S	S	S	S	S
Sliding 2nd Row Right & Left Hand Side Windows	-	-	-	-	-	-	-
Fixed 3rd & 4th Row Right & Left Hand Side Window	-	-	-	-	-	-	-
Privacy Glass	-	-	-	-	-	-	_
Stowage & Carrying							
Doors - Rear Glazed Twin Hinged with 270° Opening	S	S	S	S	S	S	S
Doors - Side Load Sliding (Kerbside - Left Hand Side)	S	S	S	S	S	S	S
Doors - Side Load Power Operating (Kerbside - Left Hand Side)	-	-	-	-	-	-	-
Power Side Step	_	-	-	-	-	-	-
Optional Features							
Regular Production Options							
Prestige Paint ^{11.}	0	0	0	0	0	0	0
Special Vehicle Options (SVO) Paint ^{1).}	0	0	0	0	0	0	0
Satellite Navigation with TMC & Enhanced Voice Control	0	0	0	0	0	0	0
Doors - Dual Side Load Doors (Left & Right Side)10.	0	0	0	0	0	0	0
Rear Cargo Door Liftgate	-	-	-	-	-	-	-
High Roof with Overhead Stowage Shelves	-	-	-	-	-	-	-

2020.5MY Transit Cab Chassis



Transit Cab Chassis Dimensions & Weights

		Transit 430E RWD Single Cab Chassis	Transit 470E RWD Single Cab Chassis	Transit 470E RWD Double Cab Chassis
Ext	erior Dimensions (mm)			
Α	Length - Overall	6579	6579	6404
В	Width - Overall with/without Side Mirrors Extended	4149	4149	3159
С	Height - Overall (Unladen)	2746/2111	2746/2111	2746/2111
D	Wheelbase	2205 - 2214	2205 - 2214	2205 - 2214
Е	Overhang - Front	3954	3954	3954
F	Overhang - Rear	1023	1023	1023
G	Width - Side Door Opening	1602	1602	1427
Н	Height - Side Door Opening	-	-	-
1	Width - Rear Door Opening	-	-	-
J	Height - Rear Door Opening	-	-	-
1	Front Track	-	-	-
J	Rear Track	1740	1740	1740
Car	go Dimensions (mm)	-	-	-
М	Width - Load Space Between Wheel Arches	-	-	-
L	Width - Load Space Maximum	-	-	-
N	Height - Load Space Floor to Roof	-	-	-
K	Length - Load Space Maximum (At Floor)	-	-	-
	Length - Load Space Maximum (At 1.2M High)	-	-	-
	Load Space Maximum (cu.m) ^{1.} Single Side Load Door (with Bulkhead)	-	-	-
	Load Space VDA (cu.m) ² Single Side Load Door (with Bulkhead)	-	-	-
	Euro Pallet (1000mm Load) Capacity	-	-	-

2020.5MY Transit Cab Chassis

	Transit 430E RWD Single Cab Chassis	Transit 470E RWD Single Cab Chassis	Transit 470E RWD Double Cab Chassis
Vehicle Masses			
Axle Load - Front / Rear Maximum	1850/3100	1850/3100	1850/3100
Gross Combined Mass (kg) (Manual / Auto)	5500	7000	7000
Gross Vehicle Mass (kg)	4300	4490	4490
Kerb Weight ^{3.} (Manual / Auto)	1990	1990	2146
Payload ^{4.} - Maximum (Manual / Auto)	2500	2500	2344
Towing Capacity ^{5.} - Maximum (kg) Braked (Manual / Auto)"	2400	3500	3500
Towing Capacity - Maximum (kg) Unbraked (Manual / Auto)	750	750	750
Engine			
2.0L EcoBlue Engine	S	S	S
Power – Maximum (DIN)	125kW @ 3,500rpm	125kW @ 3,500rpm	125kW @ 3,500rpm
Torque – Maximum (DIN), Valves	390Nm @ 1,600 - 2,300rpm, 16	390Nm @ 1,600 - 2,300rpm, 16	390Nm @ 1,600 - 2,300rpm, 16
Drive Configuration	RWD	RWD	RWD
Battery	Twin	Twin	Twin
Auto Stop/Start ^{6.}	S	S	S
Transmission			
6-speed Manual	-	S	S
6-speed Automatic	-	-	-
10-speed Automatic	S	-	-
Transmission ratios			
1st (6-Speed Manual)	-	5.44	5.44
2nd (6-Speed Manual)	-	2.84	2.84
3rd (6-Speed Manual)	-	1.72	1.72
4th (6-Speed Manual)	-	1.22	1.22
5th (6-Speed Manual)	-	1	1
6th (6-Speed Manual)	-	0.79	0.79
Final Drive (6-Speed Manual)	-	4.1	4.1
Reverse (6-Speed Manual)	-	4.94	4.94
1st (6-Speed Automatic)	-	-	-
2nd (6-Speed Automatic)	-	_	-
3rd (6-Speed Automatic)	-	-	-
4th (6-Speed Automatic)	-	-	-
5th (6-Speed Automatic)	-	-	-
6th (6-Speed Automatic)	-	-	-
Final Drive (6-Speed Automatic)	-	-	-
Reverse (6-Speed Automatic)	-	-	-
1st (10-Speed Automatic)	4.70	-	-
2nd (10-Speed Automatic)	2.99	-	-
	Transit 430E RWD Single Cab Chassis	Transit 470E RWD Single Cab Chassis	Transit 470E RWD Double Cab Chassis

S = Standard O = Factory Option that can be ordered before a vehicle is manufactured

2020.5MY Transit Cab Chassis

Specifications CDV Hallor 2020.5MT			
3rd (10-Speed Automatic)	2.15	-	-
4th (10-Speed Automatic)	1.77	-	-
5th (10-Speed Automatic)	1.52	-	-
6th (10-Speed Automatic)	1.28	-	-
7th (10-Speed Automatic)	1.00	-	-
8th (10-Speed Automatic)	0.85	-	-
9th (10-Speed Automatic)	0.69	-	-
10th (10-Speed Automatic)	0.64	-	-
Final Drive (10-Speed Automatic)	3.73		-
Reverse (10-Speed Automatic)	4.87	_	
Fuel Economy & Emissions ⁷ .			
Fuel	Diesel	Diesel	Diesel
Fuel Tank Capacity (Litres)	95	95	95
AdBlue® Tank Capacity (Litres)	21	21	21
Brakes			
Front and Rear Disc Brakes	S	S	S
Suspension			
Front - Independent MacPherson Struts	S	S	S
Rear - Single Leaf Springs	S	S	S
Steering			
Power Assisted Steering	S	S	S
Tilt/Telescopic Steering	S	S	S
Turning Circle - Kerb to kerb (m)	13.3	13.3	13.3
Wheels & Tyres			
Wheel Size	6 x 16"	6 x 16"	6 x 16"
Wheel Type	Steel	Steel	Steel
Tyre Size	195/75 R16	195/75 R16	195/75 R16
Rear Wheel Configuration	Dual	Dual	Dual
Spare Wheel	Conventional Steel	Conventional Steel	Conventional Steel
Safety, Security & Driver Assistance			
Adaptive Cruise Control ^{8.}	S	S	S
Airbags - Driver & Front Passenger	S	S	S
Airbags - Front Side Curtain	S	S	S
Airbags - Front Side Seat	S	S	S
Autonomous Emergency Braking with Pedestrian Detection ^{6.}	S	S	S
BLIS with rear Cross Traffic Alert (CTA) ^{8.}	S	S	S
Bonnet Release - Key Operated	S	S	S
Brakes - Electronic Brakeforce Distribution (EBD)8.	S	S	S

2020.5MY Transit Cab Chassis

	Transit 430E RWD Single Cab Chassis	Transit 470E RWD Single Cab Chassis	Transit 470E RWD Double Cab Chassis
Dynamic Stability Control (DSC) incorporating Anti-Lock Brake System ^{e.}	S	S	S
Emergency Brake Light	S	S	S
First Aid Kit	-	-	-
Hill Launch Assist ^{8.}	S	S	S
Immobiliser - Passive Anti-theft System	S	S	S
Lane Keep Assist with Lane Departure Warning ^{8.}	S	S	S
Load Adaptive Control ^{3.}	S	S	S
МуКеу	S	S	S
Perimeter Anti-Theft Alarm	S	S	S
Rear Window Defroster	-	-	-
Remote Keyless Entry - 2 Fobs	S	S	S
Reverse Camera with Front & Rear Parking Sensors®.	-	-	-
Roll Over Mitigation ^{8.}	S	S	S
Side Wind Stabilisation ^{a.}	S	S	S
Tool Kit	S	S	S
Traction Control System ^{8.}	S	S	S
Trailer Sway Control ^{8.}	S	S	S
Traffic Sign Recognition ^{8.}	S	S	S
Twin Stage Locking	S	S	S
Vehicle Maintenance Monitor ^{8.}	S	S	S
Interior Features			
Comfort & Convenience			
4.2" Colour Cluster Screen	S	S	S
Air Conditioning - Manual Front Single Zone	S	S	S
Air Pollen Filter	S	S	S
Drivers Armrest	S	S	S
Glass - Tinted	S	S	S
Header Courtesy Light	S	S	S
KPH Speedometer	S	S	S
Leather Wrapped Steering Wheel with Cruise Control and SYNC® Control Buttons. Reach and Height Adjustable.	S	S	S
Power - 12V Power Socket in Rear Compartment	-	-	-
Power - 230V (400W) Power Inverter (With Universal Socket)	S	S	S
Sealed Floor - Partial Rubber, Easy Cleaning	-	-	-
Trip Computer	S	S	S
Windows - Power Front (Driver Side One Touch Up/Down)	S	S	S

2020.5MY Transit Cab Chassis

	Transit 430E RWD Single Cab Chassis	Transit 470E RWD Single Cab Chassis	Transit 470E RWD Double Cab Chassis
Seating			
Dual Front Passenger Fixed Seats with 2-way Manual Adjustment and Under Seat Stowage Compartment	S	S	S
Heated Driver and Passenger Seats	S	S	S
Single Driver 10-way Manual Adjustment, Arm Rest and Lumbar with Cushion Tilt	S	S	S
Single Front Passenger Seat (in lieu of Dual Front)	0	0	0
Trim - Cloth	S	S	S
Storage			
Bottle Holders - Two 2 Litre	S	S	S
Bulkhead - Full Width Steel with Window	-	-	-
Cup Holders - 2	S	S	S
Door - Storage Pockets (Fit A4 Clipboard and 2 Litre Bottle)	S	S	S
Glove Box with Lockable Lid	S	S	S
Load Area Protection Kit	-	-	-
Load Compartment Lamp	-	-	-
Load - Compartment Tie Downs	-	-	-
Audio, Communications & Instruments			
2x USB Ports	S	S	S
4 Speakers (2 Woofers, 2 Tweeters)	S	S	S
6 Speakers	-	-	-
Audio - DAB+/AM/FM Radio	S	S	S
Audio - Steering Wheel Mounted Controls	S	S	S
Floating 8.0' Capacitive Touch Screen	S	S	S
FordPass Connect - Embedded Modem ^{9.}	S	S	S
Satellite Navigation with TMC & Enhanced Voice Control	0	0	0
SYNC®3¹¹. Connectivity System with Applink™	S	S	S
Exterior Features			
Styling			
Black Grille/Rear Bumper/Bodyside Moulding/Handles/Mirror	S	S	S
Mudflaps - Front	S	S	S
Mudflaps - Rear	-	-	-
Partial Body Colour Front Bumper	S	S	S
Shielded Deadlocks	S	S	S
Trapezoidal 3-Bar Black Grille	S	S	S

2020.5MY Transit Cab Chassis

	Transit 430E RWD Single Cab Chassis	Transit 470E RWD Single Cab Chassis	Transit 470E RWD Double Cab Chassis
Lights			
Front Fog Lamps	-	-	-
Headlights - Follow-Me-Home	S	S	S
Headlights - Levelling Manual	S	S	S
Headlights - Halogen With Daytime Running Lights	S	S	S
Auto Headlamps	S	S	S
Auto Highbeam	S	S	S
Quad Beam Headlamps	S	S	S
Roof Marker Lamps	S	S	S
High Mounted Stop Light	-	-	-
Lights - Side Marker Lights	S	S	S
Rear Door Edge Reflector Strip	-	-	-
Visibility			
Mirrors - Power Foldable, Heated, Electrically Operated with Side Indicators	-	-	-
Mirrors - Heated, Electrically Operated with Side Indicators	S	S	S
Heated Windshield	S	S	S
Wipers - Automatic Windshield Wipers	S	S	S
Fixed 3rd & 4th Row Right & Left Hand Side Window	-	-	-
Privacy Glass	-	-	-
Stowage & Carrying			
Doors - Side Load Sliding (Kerbside - Left Hand Side)	-	-	-
Doors - Rear Glazed Twin Hinged with 270° Opening	-	-	-
Doors - Rear Glazed Twin Hinged with 180° Opening	-	-	-
Power Side Step			
Optional Features			
Regular Production Options			
Prestige Paint ^{III.}	0	0	0
Special Vehicle Options (SVO) Paint ^{11.}	0	0	0
Automatic Transmission	S	-	-
Doors - Dual Side Load Doors (Left and Right Side) ^{11.}	-	-	-
High Roof ^{11.}	-	-	-
Rear Cargo Door Lift Gate	-	-	-

TRANSIT BUS

2020.5MY Transit Bus

	Transit 410L RWD Bus
Exterior Dimensions (mm)	
Length - Overall	6704
Width - Overall with/without Side Mirrors Extended	2474 / 2112
Height - Overall (Unladen)	2790
Wheelbase	3750
Overhang - Front	1023
Overhang - Rear	1931
Width - Side Door Opening	1300
Height - Side Door Opening	1600
Width - Rear Door Opening	1565
Height - Rear Door Opening	1887
Front Track	1740
Rear Track	1670
Vehicle Masses	
Axle Load - Front / Rear Maximum	1850/3100
Gross Combined Mass (kg) (Manual / Auto)	6100
Gross Vehicle Mass (kg)	4100
Kerb Weight ^{1.}	2844
Payload² - Maximum	1256
Towing Capacity ^{3.} - Maximum (kg) Braked	2500
Towing Capacity - Maximum (kg) Unbraked	750
Euro Pallet (1000mm Load) Capacity	-
Engine	
2.0L EcoBlue Engine	S
Power - Maximum (DIN)	125kW @ 3,500rpm
Torque - Maximum (DIN), Valves	390Nm @ 1,600 - 2,300rpm, 16
Drive Configuration	RWD
Battery	Twin
Auto Stop/Start ^{4.}	S
Transmission	
6-Speed Manual	-
6-Speed Automatic	-
10-Speed Automatic	S
Transmission Ratios	
1st (6-Speed Manual)	-
2nd (6-Speed Manual)	-
3rd (6-Speed Manual)	-
4th (6-Speed Manual)	-
5th (6-Speed Manual)	-
6th (6-Speed Manual)	-
Final Drive (6-Speed Manual)	-
Reverse (6-Speed Manual)	_

	Transit 410L RWD Bus
1st (6-Speed Automatic)	-
2nd (6-Speed Automatic)	-
3rd (6-Speed Automatic)	-
4th (6-Speed Automatic)	-
5th (6-Speed Automatic)	-
6th (6-Speed Automatic)	-
Final Drive (6-Speed Automatic)	-
Reverse (6-Speed Automatic)	-
1st (10-Speed Automatic)	4.70
2nd (10-Speed Automatic)	2.99
3rd (10-Speed Automatic)	2.15
4th (10-Speed Automatic)	1.77
5th (10-Speed Automatic)	1.52
6th (10-Speed Automatic)	1.28
7th (10-Speed Automatic)	1.00
8th (10-Speed Automatic)	0.85
9th (10-Speed Automatic)	0.69
10th (10-Speed Automatic)	0.64
Final Drive (10-Speed Automatic)	3.73
Reverse (10-Speed Automatic)	4.87
Fuel Economy & Emissions ^{5.}	
Fuel	Diesel
Fuel Tank Capacity (Litres)	95
AdBlue Tank (Litres)	21
Brakes	
Front and Rear Disc Brakes	S
Suspension	
Front - Independent MacPherson Struts	S
Steering	
Power Assisted Steering	S
Tilt/Telescopic Steering	S
Turning Circle - Kerb to kerb (m)	13.3
Wheels and Tyres	
Wheel Size	6 x 16"
Wheel Type	Steel
Tyre Size	235/65 R16
Rear Wheel Configuration	Single
Spare Wheel	Conventional Steel

S = Standard O = Factory Option that can be ordered before a vehicle is manufactured

TRANSIT BUS

2020.5MY Transit Bus

	Transit 410L RWD Bus
Safety, Security and Driver Assistance	
Airbags - Driver & Front Passenger	S
Airbags - Front Side Curtain	S
Airbags - Front Side Seat	S
Brakes - Electronic Brakeforce Distribution (EBD) ^{6.}	S
Brakes - Emergency Brake Assist (EBA) ^{6.}	S
Dynamic Stability Control (DSC) incorporating ABS ^{6.}	S
Hill Launch Assist ^{6.}	S
Roll Over Mitigation ^{6.}	S
Emergency Brake Light	S
Load Adaptive Control ^{6.}	S
Side Wind Stabilisation ^{6.}	S
Trailer Sway Control ^{6.}	S
Traction Control System ^{6.}	S
Rear Window Defroster	S
Perimeter Anti-Theft	S
Bonnet Release - Key Operated	S
Remote Keyless Entry - 2 Fobs	S
Perimeter Anti-Theft Alarm	S
Twin Stage Locking	S
Tool Kit	S
Vehicle Maintenance Monitor	S
Reverse Camera with Front & Rear Parking Sensors	S
Autonomous Emergency Braking with Pedestrian Detection ^{6.}	S
Adaptive Cruise Control ^{6.}	S
BLIS with rear Cross Traffic Alert (CTA)	S
Traffic Sign Recognition	S
Lane Keeping Aid with Lane Departure Warning and Driver Alert	S
MyKey	S
First Aid Kit	S
Interior Features	
Comfort and Convenience	
Air Conditioning - Manual Front Single Zone	S
Air Conditioning - Manual Rear	-
Air Pollen Filter	S
Leather Wrapped Steering Wheel with Cruise Control and SYNC® Control Buttons. Reach and Height Adjustable.	S
Drivers Armrest	S
Header Courtesy Light	S
Power - 12V Power Socket in Rear Compartment	S
Power - 230V (400W) Power Inverter (With Universal Socket)	S
Sealed Floor - Partial Rubber, Easy Cleaning	S

	Transit 410L RWD Bus
4.2' Colour Cluster Screen	S
KPH Speedometer	S
Trip Computer	S
Windows - Power Front (Driver Side One Touch Up/Down)	S
Glass - Tinted	S
Seating	
Single Driver 10-way Manual Adjustment, Arm Rest and Lumbar with Cushion Tilt	S
Dual Front Passenger Fixed Seats with 2-way Manual Adjustment and Under Seat Stowage Compartment	S
Single Front Passenger Seat (in lieu of Dual Front)	0
Heated Driver and Passenger Seats	S
Trim - Cloth	S
Storage	
Bottle Holders - Two 2 Litre	S
Bulkhead - Full Width Steel with Window	-
Cup Holders - 2	S
Door - Storage Pockets (Fit A4 Clipboard and 2 Litre Bottle)	S
Glove Box with Lockable Lid	S
Load Area Protection Kit	-
Load - Compartment Lamp	S
Load - Compartment Tie Downs (10X)	-
Audio, Communications & Instruments	
FordPass Connect - Embedded Modem ⁷	S
4 Speakers (2 Woofers, 2 Tweeters)	-
6 Speakers	S
Floating 8.0' Capacitive Touch Screen	S
Audio - Steering Wheel Mounted Controls	S
2x USB Ports	S
Audio - DAB+/AM/FM Radio	S
SYNC®3 ^{a.} Connectivity System with Applink™	S
Satellite Navigation with TMC & Enhanced Voice Control	0
Exterior Features	
Roof height	
Low Roof	-
Medium Roof	S
Styling	
Mudflaps - Front	S
Mudflaps - Rear	S
Partial Body Colour Front Bumper	S
Black Grille/Rear Bumper/Bodyside Moulding/Handles/ Mirror	S
Shielded Deadlocks	S
Trapezoidal 3-Bar Black Grille	S

S = Standard O = Factory Option that can be ordered before a vehicle is manufactured

6. Driver-assist features are supplemental and do not replace the driver's attention, judgment and need to control the vehicle. May not operate in some driving and road conditions (including at certain speeds) or adverse weather. 7. Use of FordPass is subject to the FordPass Terms and Privacy Policy and the Connected Vehicle Terms and Privacy Policy available on ford.com.au/fordpass and requires a compatible mobile device, internet access and software (including software updates from time to time). You are responsible for internet access, mobile network data and voice call services required for your use of the FordPass App on your mobile device, including associated fees. The FordPass Connect Modem and FordPass App can only work when connected to the telecommunications network. Ford cannot guarantee that FordPass will be in fully operating condition at all times and the FordPass App may be unavailable or particular FordPass services interrupted. Ford is not responsible for any limitations or restrictions of the telecommunications network or of your mobile device. 8. Not all SYNC® features are compatible with all phones. For compatibility, see www.ford.com.au/sync.

TRANSIT BUS

2020.5MY Transit Bus

	Transit 410L RWD Bus
Lights	
Front Fog Lamps	S
Headlights - Follow-Me-Home	S
Headlights - Levelling Manual	S
Headlights - Halogen with Daytime Running Lights	S
Auto Headlamps	S
Auto High Beam	S
Quad beam Headlamps	S
High Mounted Stop Light	S
Lights - Side Marker Lights	S
Rear Door Edge Reflector Strip	S
Visibility	
Mirrors - Power Foldable, Heated, Electrically Operated with Side Indicators	S
Heated Windshield	S
Wipers - Auto Windshield Wipers	S
Fixed 2nd, 3rd & 4th Row Right & Left Hand Side Window	S
Privacy Glass	S
Stowage & Carrying	
Doors - Side Load Sliding (Kerbside - Left Hand Side)	-
Doors - Side Load Power Operating (Kerbside - Left Hand Side)	S
Doors - Rear Glazed Twin Hinged with 270° Opening	-
Power Side Step	S
BLIS with rear Cross Traffic Alert (CTA)	S
Optional Features	
Regular Production Options	
Prestige Paint ^{9.}	0
Special Vehicle Options (SVO) Paint ^o	0
Satellite Navigation with TMC & Enhanced Voice Control	0
Doors - Dual Side Load Doors (Left and Right Side) ^{9.}	-
Rear Cargo Door Liftgate	0
High Roof with Overhead Stowage Shelves and LED Reading Lights	0